

RESPIRATORY WATCH

Week 14 (April 1 to April 7, 2018)*

IN SUMMARY...

Activity levels**

- Central and Western Zones are reporting localized activity. Eastern and Northern Zones are reporting sporadic activity.
- There were 2 new influenza outbreaks reported for this week.

Laboratory-confirmed cases***

- There were 12 influenza A cases and 11 influenza B cases reported this week. There have been 479 laboratory confirmed cases of Influenza A and 272 laboratory confirmed cases of influenza B reported during the 2017-2018 influenza season.
- Positive test results were received for adenovirus, coronavirus, metapneumovirus, rhinovirus and RSV.

Severity

• There have been 48 ICU admissions and 44 influenza deaths*** of laboratory confirmed influenza during the 2017-2018 influenza season.

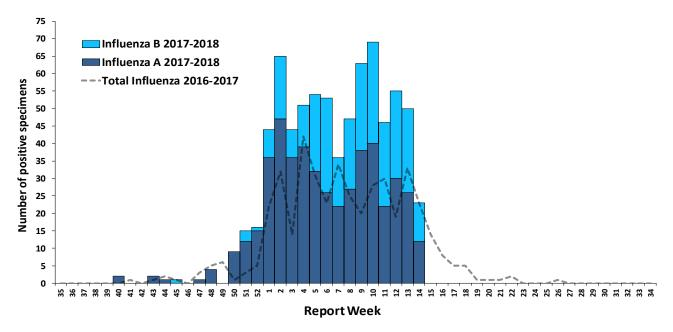
Syndromic surveillance

- The average ILI rate for Nova Scotia during this reporting period was 1.2.
- **95%** of emergency rooms reported ILI data during this reporting period. Eastern Shore Memorial and Northside General Hospital did not report this week.

Notes: *Reporting weeks run from Sunday to Saturday. The 2017-2018 influenza season is defined using PHAC's influenza surveillance weeks. This year runs from August 27, 2017 (Week 35) to August 25, 2018 (Week 34);

LABORATORY-CONFIRMED INFLUENZA CASES

Figure 1: Number of laboratory confirmed influenza cases by report week, 2017-2018 season, with trend-line comparison to 2016-2017 season, Nova Scotia



^{**}Activity level data is obtained from CNPHI, see appendix for definitions;

^{***}Deaths include individuals with a positive influenza test result, influenza may not have been the major contributing cause of death or hospitalization.

Table 1: Number of laboratory-confirmed influenza cases by zone, current week and cumulative 2017-2018 season in Nova Scotia

ZONE	CURRENT WEEK			CUMULATIVE 2017-2018		
	TOTAL	INFLUENZA A	INFLUENZA B	TOTAL	INFLUENZA A	INFLUENZA B
Western	2	1	1	136	100	50
Northern	1	0	1	60	23	46
Eastern	4	2	2	223	158	81
Central	16	9	7	239	198	95
Nova Scotia Total	23	12	11	658	479	272

Table 2: Number of laboratory-confirmed influenza cases by age group, current week and cumulative 2017-2018 season in Nova Scotia

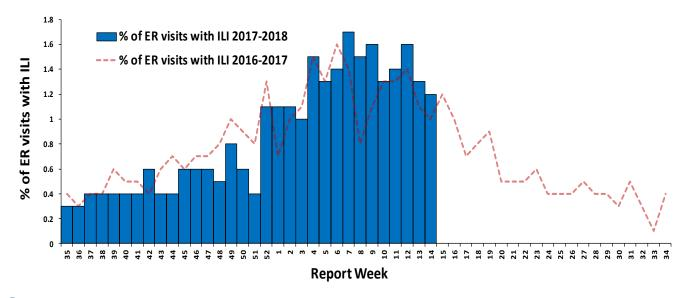
AGE TO	CURRENT WEEK			CUMULATIVE 2017-2018		
	TOTAL	INFLUENZA A	INFLUENZA B	TOTAL	INFLUENZA A	INFLUENZA B
0-4	3	0	0	37	24	23
5-19	4	2	0	49	20	35
20-44	3	1	1	38	25	18
45-64	5	1	2	92	66	38
65+	26	8	8	442	344	158
Nova Scotia Total	23	12	11	751	479	272

Table 3: Hospitalizations, ICU admissions and deaths for influenza positive patients, current week and cumulative, 2017-2018 season, Nova Scotia

	CURRENT WEEK			CUMULATIVE 2017-2018		
	TOTAL	INFLUENZA A	INFLUENZA B	TOTAL	INFLUENZA A	INFLUENZA B
Hospitalized	15	7	8	439	297	142
Hospitalized - ICU	0	0	0	48	32	16
Deceased*	0	0	0	44	30	14
Nova Scotia Total	15	7	8	531	359	172

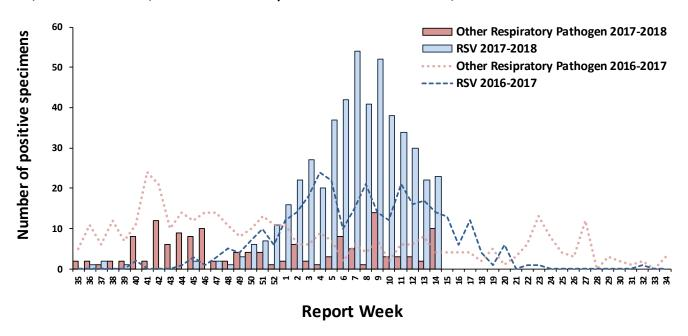
SYNDROMIC SURVEILLANCE

Figure 2: Percentage of emergency room visits due to ILI by report week, 2017-2018 season, with trend-line comparison to 2016-2017 season, Nova Scotia



OTHER RESPIRATORY PATHOGENS

Figure 3: Number of positive specimens tested for other respiratory pathogens* and RSV by report week, 2017-2018 season, with trend-line comparison to 2016-2017 season, Nova Scotia



^{*} Other respiratory pathogen includes Adenovirus, Bocavirus, Chlamydophila pneumonia, Coronovirus, Enterovirus, Metapneumovirus, Mycoplasma pneumoniae, Parainfluenza, Pertussis, Rhinovirus.

Note that data for this figure is obtained from provincial laboratories.

Table 4: Number of positive RSV specimens by age group, 2017-2018 season, Nova Scotia

AGE GROUP	2017-2018
0-5 months	122
6-11 months	30
12-23 months	51
2-5 years	38
6-15 years	7
16-65 years	64
65+ years	182
Nova Scotia Total	494

Table 5: Number of positive specimens tested for other respiratory pathogens, current report week and cumulative season, Nova Scotia, 2017–2018

Adenovirus	CURRENT WEEK (n positive)	CUMULATIVE 2017-2018
Adenovirus	1	7
Bocavirus	0	5
Chlamydophila pneumoniae	0	3
Coronavirus	1	16
Enterovirus	0	1
Metapneumovirus	1	16
Mycoplasma pneumoniae	0	20
Parainfluenza	0	9
Pertussis	0	1
Respiratory Syncytial Virus	23	494
Rhinovirus	0	66

APPENDIX: DEFINITIONS USED IN INFLUENZA SURVEILLANCE, AND USEFUL LINKS, 2017-2018

ACRONYM LIST

CNPHI Canadian Network for Public Health Intelligence

ICU Intensive care unitILI Influenza-like illnessRSV Respiratory syncytial virus

MANAGEMENT ZONES

Zone 1 – Western

Zone 2 - Northern

Zone 3 - Eastern

Zone 4 - Central

ILI CASE DEFINITION

Acute onset of respiratory illness with fever and cough and with one or more of the following – sore throat, arthralgia, myalgia or prostration which is likely due to influenza. In children under 5, gastrointestinal symptoms may also be present. In patients under 5 or 65 and older, fever may not be prominent.

NATIONAL FLUWATCH DEFINITIONS FOR INFLUENZA ACTIVITY LEVELS

No activity	No laboratory-confirmed influenza detections in the reporting week, however,		
	sporadically occurring ILI* may be reported		
Sporadic	Sporadically occurring ILI* and lab confirmed influenza detection(s) with no		
	outbreaks detected within the influenza surveillance region		
Localized	(1) Evidence of increased ILI* and		
	(2) lab confirmed influenza detection(s) together with		
	(3) outbreaks occurring in schools, hospitals, residential institutions and/or		
	other types of facilities occurring in less than 50% of the influenza		
	surveillance region		
Widespread	(1) Evidence of increased ILI* and		
	(2) lab confirmed influenza detection(s) together with		
	(3) outbreaks occurring in schools, hospitals, residential institutions and/or		
	other types of facilities occurring in greater than or equal to 50% of the		
	influenza surveillance region		

LINKS TO OTHER WEEKLY INFLUENZA REPORTING BODIES

Canada: http://www.phac-aspc.gc.ca/fluwatch/

World: https://www.who.int/influenza/surveillance_monitoring/updates/latest_update_GIP_surveillance_monitoring/updates/latest_update_GIP_surveillance_monitoring/updates/latest_update_GIP_surveillance_monitoring/updates/latest_update_GIP_surveillance_monitoring/updates/latest_update_GIP_surveillance_monitoring/updates/latest_update_GIP_surveillance_monitoring/updates/latest_update_GIP_surveillance_monitoring/updates/latest_update_GIP_surveillance_monitoring/updates/latest_update_GIP_surveillance_monitoring/updates/latest_update_GIP_surveillance_monitoring/updates/latest_update_GIP_surveillance_monitoring/updates/latest_update_GIP_surveillance_monitoring/updates/latest_update_GIP_surveillance_monitoring/updates/latest_update_GIP_surveillance_monitoring/updates/latest_update_GIP_surveillance_monitoring/updates/latest_updates/lates_updates/latest_update

e/en/index.html

US: www.cdc.gov/flu/weekly