

RESPIRATORY WATCH

Week 17 (April 22 to April 28, 2018)*

IN SUMMARY...

Activity levels**

- Central Zone is reporting localized activity and Western Zone has sporadic activity. There is no activity in Eastern and Northern Zones.
- There was 1 new influenza outbreak reported for this week.

Laboratory-confirmed cases***

- There were 19 influenza A cases and 2 influenza B cases reported this week. There have been 524laboratory confirmed cases of Influenza A and 285 laboratory confirmed cases of influenza B reported during the 2017-2018 influenza season.
- Positive test results were received for metapneumovirus, rhinovirus and RSV.

Severity

• There have been 51 ICU admissions and 59 influenza deaths*** of laboratory confirmed influenza during the 2017-2018 influenza season.

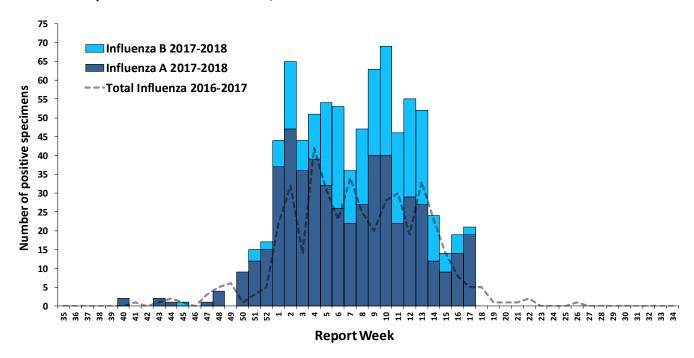
Syndromic surveillance

- The average ILI rate for Nova Scotia during this reporting period was 0.7.
- 100% of emergency rooms reported ILI data during this reporting period.

Notes: *Reporting weeks run from Sunday to Saturday. The 2017-2018 influenza season is defined using PHAC's influenza surveillance weeks. This year runs from August 27, 2017 (Week 35) to August 25, 2018 (Week 34);

LABORATORY-CONFIRMED INFLUENZA CASES

Figure 1: Number of laboratory confirmed influenza cases by report week, 2017-2018 season, with trend-line comparison to 2016-2017 season, Nova Scotia



^{**}Activity level data is obtained from CNPHI, see appendix for definitions;

^{***}Deaths include individuals with a positive influenza test result, influenza may not have been the major contributing cause of death or hospitalization.

Table 1: Number of laboratory-confirmed influenza cases by zone, current week and cumulative 2017-2018 season in Nova Scotia

ZONE	CURRENT WEEK			CUMULATIVE 2017-2018		
	TOTAL	INFLUENZA A	INFLUENZA B	TOTAL	INFLUENZA A	INFLUENZA B
Western	2	2	0	157	106	51
Northern	0	0	0	71	24	47
Eastern	0	0	0	243	161	82
Central	19	17	2	338	233	105
Nova Scotia Total	21	19	2	809	524	285

Table 2: Number of laboratory-confirmed influenza cases by age group, current week and cumulative 2017-2018 season in Nova Scotia

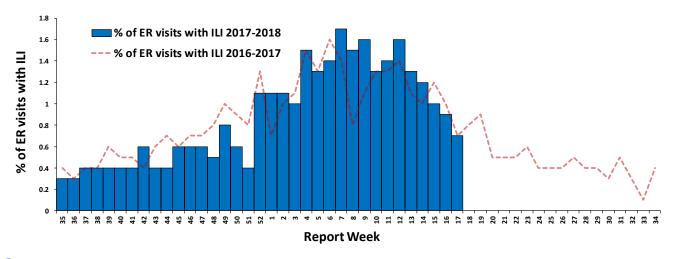
AGE	CURRENT WEEK			CUMULATIVE 2017-2018		
	TOTAL	INFLUENZA A	INFLUENZA B	TOTAL	INFLUENZA A	INFLUENZA B
0-4	3	0	0	37	26	26
5-19	4	3	0	49	26	35
20-44	3	1	0	38	27	20
45-64	5	4	0	92	74	38
65+	26	11	2	442	371	166
Nova Scotia Total	21	19	2	809	524	285

Table 3: Hospitalizations, ICU admissions and deaths for influenza positive patients, current week and cumulative, 2017-2018 season, Nova Scotia

	CURRENT WEEK			CUMULATIVE 2017-2018		
	TOTAL	INFLUENZA A	INFLUENZA B	TOTAL	INFLUENZA A	INFLUENZA B
Hospitalized	9	7	2	467	314	153
Hospitalized - ICU	0	0	0	51	34	17
Deceased*	1	1	0	59	42	17
Nova Scotia Total	10	8	2	577	390	187

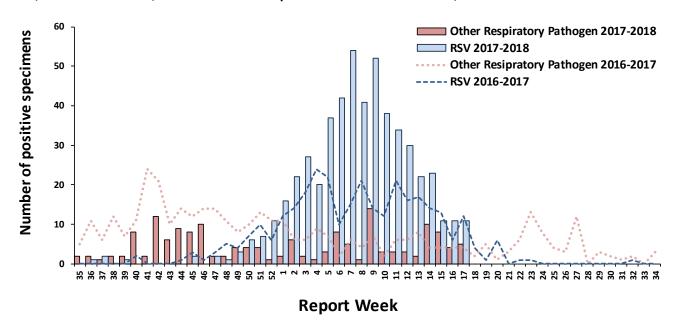
SYNDROMIC SURVEILLANCE

Figure 2: Percentage of emergency room visits due to ILI by report week, 2017-2018 season, with trend-line comparison to 2016-2017 season, Nova Scotia



OTHER RESPIRATORY PATHOGENS

Figure 3: Number of positive specimens tested for other respiratory pathogens* and RSV by report week, 2017-2018 season, with trend-line comparison to 2016-2017 season, Nova Scotia



^{*} Other respiratory pathogen includes Adenovirus, Bocavirus, Chlamydophila pneumonia, Coronovirus, Enterovirus, Metapneumovirus, Mycoplasma pneumoniae, Parainfluenza, Pertussis, Rhinovirus.

Note that data for this figure is obtained from provincial laboratories.

Table 4: Number of positive RSV specimens by age group, 2017-2018 season, Nova Scotia

AGE GROUP	2017-2018
0-5 months	132
6-11 months	31
12-23 months	53
2-5 years	38
6-15 years	8
16-65 years	67
65+ years	198
Nova Scotia Total	527

Table 5: Number of positive specimens tested for other respiratory pathogens, current report week and cumulative season, Nova Scotia, 2017–2018

Adenovirus	CURRENT WEEK (n positive)	CUMULATIVE 2017-2018
Adenovirus	0	7
Bocavirus	0	5
Chlamydophila pneumoniae	0	4
Coronavirus	0	16
Enterovirus	0	1
Metapneumovirus	4	67
Mycoplasma pneumoniae	0	20
Parainfluenza	0	9
Pertussis	0	1
Respiratory Syncytial Virus	11	527
Rhinovirus	1	71

APPENDIX: DEFINITIONS USED IN INFLUENZA SURVEILLANCE, AND USEFUL LINKS, 2017-2018

ACRONYM LIST

CNPHI Canadian Network for Public Health Intelligence

ICU Intensive care unitILI Influenza-like illnessRSV Respiratory syncytial virus

MANAGEMENT ZONES

Zone 1 – Western

Zone 2 - Northern

Zone 3 - Eastern

Zone 4 - Central

ILI CASE DEFINITION

Acute onset of respiratory illness with fever and cough and with one or more of the following – sore throat, arthralgia, myalgia or prostration which is likely due to influenza. In children under 5, gastrointestinal symptoms may also be present. In patients under 5 or 65 and older, fever may not be prominent.

NATIONAL FLUWATCH DEFINITIONS FOR INFLUENZA ACTIVITY LEVELS

No activity	No laboratory-confirmed influenza detections in the reporting week, however,
No activity	,
	sporadically occurring ILI* may be reported
Sporadic	Sporadically occurring ILI* and lab confirmed influenza detection(s) with no
	outbreaks detected within the influenza surveillance region
Localized	(1) Evidence of increased ILI* and
	(2) lab confirmed influenza detection(s) together with
	(3) outbreaks occurring in schools, hospitals, residential institutions and/or
	other types of facilities occurring in less than 50% of the influenza
	surveillance region
Widespread	(1) Evidence of increased ILI* and
	(2) lab confirmed influenza detection(s) together with
	(3) outbreaks occurring in schools, hospitals, residential institutions and/or
	other types of facilities occurring in greater than or equal to 50% of the
	influenza surveillance region

LINKS TO OTHER WEEKLY INFLUENZA REPORTING BODIES

Canada: http://www.phac-aspc.gc.ca/fluwatch/

World: <a href="https://www.who.int/influenza/surveillance_monitoring/updates/latest_update_GIP_surveillance_monitoring/updates/latest_update_GIP_surveillance_monitoring/updates/latest_update_GIP_surveillance_monitoring/updates/latest_update_GIP_surveillance_monitoring/updates/latest_update_GIP_surveillance_monitoring/updates/latest_update_GIP_surveillance_monitoring/updates/latest_update_GIP_surveillance_monitoring/updates/latest_update_GIP_surveillance_monitoring/updates/latest_update_GIP_surveillance_monitoring/updates/latest_update_GIP_surveillance_monitoring/updates/latest_update_GIP_surveillance_monitoring/updates/latest_update_GIP_surveillance_monitoring/updates/latest_update_GIP_surveillance_monitoring/updates/latest_update_GIP_surveillance_monitoring/updates/latest_updates/lates_updates/latest_updates/latest_updates/latest_updates/latest_updates/latest_updates/latest_updates/latest_updates/latest_updates/latest_updates/latest_updates/latest_updates/latest_updates/latest_updates/latest_updates/latest_updates/lates_updates/latest_updates/latest_updates/latest_updates/latest_updates/lates_upda

e/en/index.html

US: www.cdc.gov/flu/weekly