

RESPIRATORY WATCH

Week 19 (May 6 to May 12, 2018)*

IN SUMMARY...

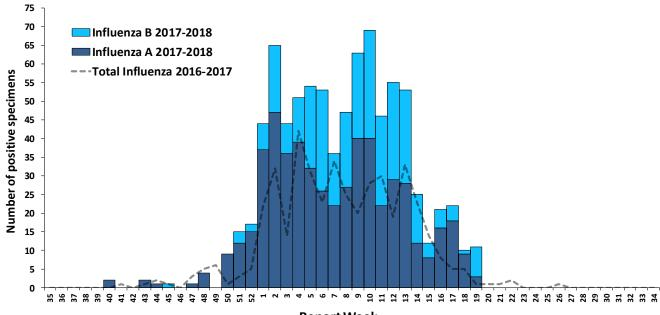
Act	tivity levels**
•	Central Zone has localized activity. Eastern and Western Zones are reporting sporadic activity. There is no activity in Northern Zone. There is 1 new influenza outbreak reported for this week.
Lab	poratory-confirmed cases***
•	There were 3 influenza A cases and 8 influenza B cases reported this week. There have been 537 laboratory confirmed cases of Influenza A and 296 laboratory confirmed cases of influenza B reported during the 2017-2018 influenza season. Positive test results were received for bocavirus, parainfluenza, rhinovirus and RSV.
Sev	verity
•	There have been 50 ICU admissions and 61 influenza deaths*** of laboratory confirmed influenza during the 2017-2018 influenza season.
Syr	ndromic surveillance
• •	The average ILI rate for Nova Scotia during this reporting period was 0.5. 92.5% of emergency rooms reported ILI data during this reporting period. Cape Breton Regional, South Shore Regional and St Anne Hospital did not report this week. *Reporting weeks run from Sunday to Saturday. The 2017-2018 influenza season is defined using PHAC's influenza surveillance weeks. This year runs from

**Activity level data is obtained from CNPHI, see appendix for definitions;

***Deaths include individuals with a positive influenza test result, influenza may not have been the major contributing cause of death or hospitalization.

LABORATORY-CONFIRMED INFLUENZA CASES

Figure 1: Number of laboratory confirmed influenza cases by report week, 2017-2018 season, with trend-line comparison to 2016-2017 season, Nova Scotia



Report Week

Table 1: Number of laboratory-confirmed influenza cases by zone, current week and cumulative 2017-2018 season in Nova Scotia

ZONE	CURRENT WEEK			CUMULATIVE 2017-2018		
ZONE	TOTAL	INFLUENZA A	INFLUENZA B	TOTAL	INFLUENZA A	INFLUENZA B
Western	1	1	0	159	108	51
Northern	0	0	0	71	24	47
Eastern	1	1	0	246	164	82
Central	9	1	8	357	241	116
Nova Scotia Total	11	3	8	833	537	296

 Table 2: Number of laboratory-confirmed influenza cases by age group, current week and cumulative 2017-2018 season in Nova Scotia

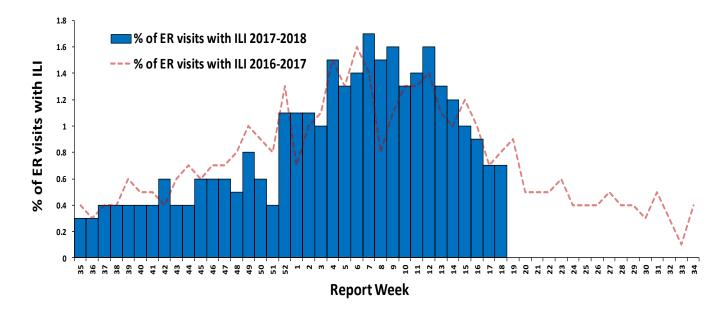
AGE	CURRENT WEEK			CUMULATIVE 2017-2018		
	TOTAL	INFLUENZA A	INFLUENZA B	TOTAL	INFLUENZA A	INFLUENZA B
0-4	3	1	0	37	28	26
5-19	4	1	0	49	27	36
20-44	3	0	0	38	29	20
45-64	5	1	1	92	75	39
65+	26	0	7	442	378	175
Nova Scotia Total	11	3	8	833	537	296

Table 3: Hospitalizations, ICU admissions and deaths for influenza positive patients, current week and cumulative, 2017-2018 season, Nova Scotia

	CURRENT WEEK			CUMULATIVE 2017-2018		
	TOTAL	INFLUENZA A	INFLUENZA B	TOTAL	INFLUENZA A	INFLUENZA B
Hospitalized	8	2	6	483	323	160
Hospitalized - ICU	0	0	0	50	33	17
Deceased*	0	0	0	61	42	19
Nova Scotia Total	8	2	6	594	398	196

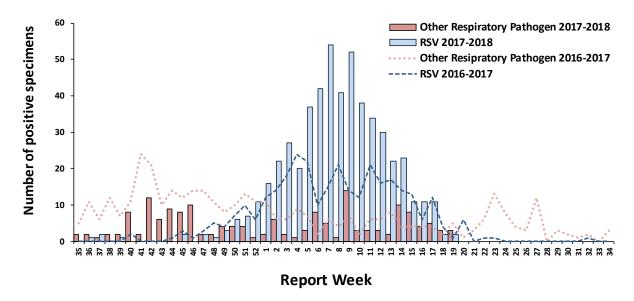
SYNDROMIC SURVEILLANCE

Figure 2: Percentage of emergency room visits due to ILI by report week, 2017-2018 season, with trend-line comparison to 2016-2017 season, Nova Scotia



OTHER RESPIRATORY PATHOGENS

Figure 3: Number of positive specimens tested for other respiratory pathogens* and RSV by report week, 2017-2018 season, with trend-line comparison to 2016-2017 season, Nova Scotia



* Other respiratory pathogen includes Adenovirus, Bocavirus, Chlamydophila pneumonia, Coronovirus, Enterovirus, Metapneumovirus, Mycoplasma pneumoniae, Parainfluenza, Pertussis, Rhinovirus. Note that data for this figure is obtained from provincial laboratories.

AGE GROUP	2017-2018
0-5 months	134
6-11 months	31
12-23 months	53
2-5 years	38
6-15 years	8
16-65 years	67
65+ years	200
Nova Scotia Total	531

Table 5: Number of positive specimens tested for other respiratory pathogens, current reportweek and cumulative season, Nova Scotia, 2017–2018

Adenovirus	CURRENT WEEK (n positive)	CUMULATIVE 2017-2018
Adenovirus	0	7
Bocavirus	1	6
Chlamydophila pneumoniae	0	4
Coronavirus	0	16
Enterovirus	0	2
Metapneumovirus	0	29
Mycoplasma pneumoniae	0	20
Parainfluenza	1	10
Pertussis	0	1
Respiratory Syncytial Virus	2	531
Rhinovirus	1	72

APPENDIX: DEFINITIONS USED IN INFLUENZA SURVEILLANCE, AND USEFUL LINKS, 2017-2018

ACRONYM LIST

CNPHI Canadian Network for Public Health Intelligence

- **ICU** Intensive care unit
- ILI Influenza-like illness
- **RSV** Respiratory syncytial virus

MANAGEMENT ZONES

- Zone 1 Western
- Zone 2 Northern
- Zone 3 Eastern
- Zone 4 Central

ILI CASE DEFINITION

Acute onset of respiratory illness with fever and cough and with one or more of the following – sore throat, arthralgia, myalgia or prostration which is likely due to influenza. In children under 5, gastrointestinal symptoms may also be present. In patients under 5 or 65 and older, fever may not be prominent.

NATIONAL FLUWATCH DEFINITIONS FOR INFLUENZA ACTIVITY LEVELS

No activity	No laboratory-confirmed influenza detections in the reporting week, however,	
	sporadically occurring ILI* may be reported	
Sporadic	Sporadically occurring ILI* and lab confirmed influenza detection(s) with no	
	outbreaks detected within the influenza surveillance region	
Localized (1) Evidence of increased ILI* and		
	(2) lab confirmed influenza detection(s) together with	
	(3) outbreaks occurring in schools, hospitals, residential institutions and/or	
	other types of facilities occurring in less than 50% of the influenza	
	surveillance region	
Widespread	(1) Evidence of increased ILI* and	
	(2) lab confirmed influenza detection(s) together with	
	(3) outbreaks occurring in schools, hospitals, residential institutions and/or	
	other types of facilities occurring in greater than or equal to 50% of the	
	influenza surveillance region	

LINKS TO OTHER WEEKLY INFLUENZA REPORTING BODIES

Canada: <u>http://www.phac-aspc.gc.ca/fluwatch/</u>

World:<u>https://www.who.int/influenza/surveillance_monitoring/updates/latest_update_GIP_surveillance_e/en/index.html</u>

US: <u>www.cdc.gov/flu/weekly</u>