

RESPIRATORY WATCH

Week 4 (January 21 to January 27, 2018)*

IN SUMMARY...

Activity levels**

- Zones 1, 3 & 4 are reporting localized activity. There is sporadic activity being reported in Zone 2.
- There have been 7 new influenza outbreaks reported for this week.

Laboratory-confirmed cases***

- There were 34 influenza A cases and 11 influenza B cases reported this week. There have been 190 laboratory confirmed cases of Influenza A and 45 laboratory confirmed cases of influenza B reported during the 2017-2018 influenza season.
- Positive test results were received for parainfluenza and RSV.

Severity

• There have been 14 ICU admissions and 14 influenza deaths*** of laboratory confirmed influenza during the 2017-2018 influenza season.

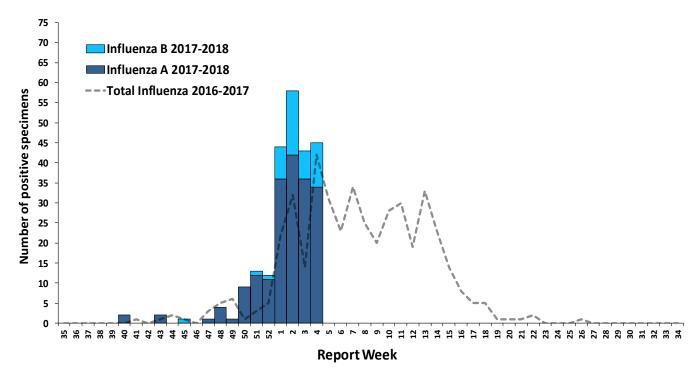
Syndromic surveillance

- The average ILI rate for Nova Scotia during this reporting period was 1.5.
- 100% of emergency rooms reported ILI data during this reporting period.

Notes: *Reporting weeks run from Sunday to Saturday. The 2017-2018 influenza season is defined using PHAC's influenza surveillance weeks. This year runs from August 27, 2017 (Week 35) to August 25, 2018 (Week 34);

LABORATORY-CONFIRMED INFLUENZA CASES

Figure 1: Number of laboratory confirmed influenza cases by report week, 2017-2018 season, with trend-line comparison to 2016-2017 season, Nova Scotia



^{**}Activity level data is obtained from CNPHI, see appendix for definitions;

^{***}Deaths include individuals with a positive influenza test result, influenza may not have been the major contributing cause of death or hospitalization.

Table 1: Number of laboratory-confirmed influenza cases by zone, current week and cumulative 2017-2018 season in Nova Scotia

ZONE -	CURRENT WEEK			CUMULATIVE 2017-2018		
	TOTAL	INFLUENZA A	INFLUENZA B	TOTAL	INFLUENZA A	INFLUENZA B
Western	12	11	1	70	66	4
Northern	2	1	1	6	3	3
Eastern	15	11	4	81	65	16
Central	16	11	5	78	56	22
Nova Scotia Total	45	34	11	235	190	45

Table 2: Number of laboratory-confirmed influenza cases by age group, current week and cumulative 2017-2018 season in Nova Scotia

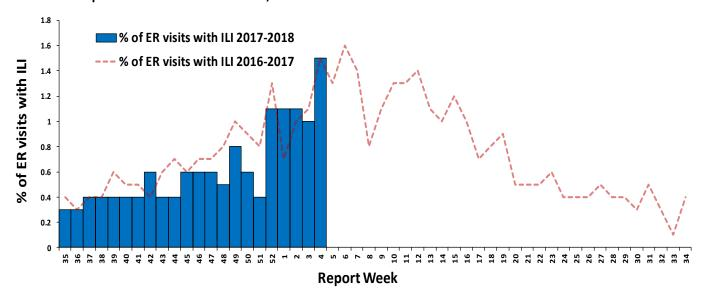
AGE TOTAL	CURRENT WEEK			CUMULATIVE 2017-2018		
	TOTAL	INFLUENZA A	INFLUENZA B	TOTAL	INFLUENZA A	INFLUENZA B
0-4	2	1	1	6	4	2
5-19	2	0	2	6	3	3
20-44	3	0	3	11	6	5
45-64	7	5	2	36	26	10
65+	31	28	3	176	151	25
Nova Scotia Total	45	34	11	235	190	45

Table 3: Hospitalizations, ICU admissions and deaths for influenza positive patients, current week and cumulative, 2017-2018 season, Nova Scotia

	CURRENT WEEK			CUMULATIVE 2017-2018		
	TOTAL	INFLUENZA A	INFLUENZA B	TOTAL	INFLUENZA A	INFLUENZA B
Hospitalized	23	18	5	129	107	22
Hospitalized - ICU	2	1	1	14	12	2
Deceased*	0	0	0	14	9	5
Nova Scotia Total	25	19	6	157	128	29

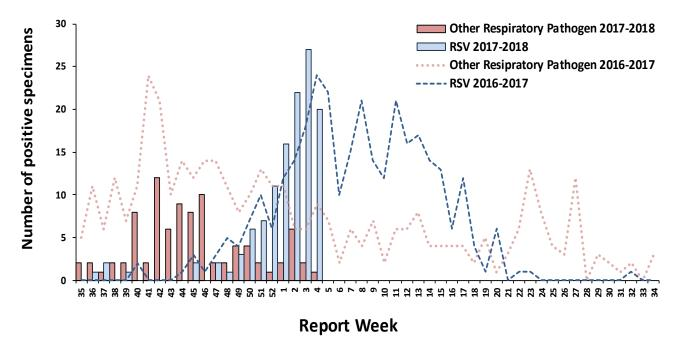
SYNDROMIC SURVEILLANCE

Figure 2: Percentage of emergency room visits due to ILI by report week, 2017-2018 season, with trend-line comparison to 2016-2017 season, Nova Scotia



OTHER RESPIRATORY PATHOGENS

Figure 3: Number of positive specimens tested for other respiratory pathogens* and RSV by report week, 2017-2018 season, with trend-line comparison to 2016-2017 season, Nova Scotia



^{*} Other respiratory pathogen includes Adenovirus, Bocavirus, Chlamydophila pneumonia, Coronovirus, Enterovirus, Metapneumovirus, Mycoplasma pneumoniae, Parainfluenza, Pertussis, Rhinovirus.

Note that data for this figure is obtained from provincial laboratories.

Table 4: Number of positive RSV specimens by age group, 2017-2018 season, Nova Scotia

AGE GROUP	2017-2018
0-5 months	33
6-11 months	7
12-23 months	18
2-5 years	16
6-15 years	2
16-65 years	8
65+ years	37
Nova Scotia Total	121

Table 5: Number of positive specimens tested for other respiratory pathogens, current report week and cumulative season, Nova Scotia, 2017–2018

PATHOGEN	CURRENT WEEK (n positive)	CUMULATIVE 2017-2018
Adenovirus	0	4
Bocavirus	0	2
Chlamydophila pneumoniae	0	2
Coronavirus	0	2
Enterovirus	0	1
Metapneumovirus	0	3
Mycoplasma pneumoniae	0	16
Parainfluenza	1	7
Pertussis	0	1
Respiratory Syncytial Virus	20	121
Rhinovirus	0	52

APPENDIX: DEFINITIONS USED IN INFLUENZA SURVEILLANCE, AND USEFUL LINKS, 2017-2018

ACRONYM LIST

CNPHI Canadian Network for Public Health Intelligence

ICU Intensive care unitILI Influenza-like illnessRSV Respiratory syncytial virus

MANAGEMENT ZONES

Zone 1 – Western

Zone 2 - Northern

Zone 3 - Eastern

Zone 4 - Central

ILI CASE DEFINITION

Acute onset of respiratory illness with fever and cough and with one or more of the following – sore throat, arthralgia, myalgia or prostration which is likely due to influenza. In children under 5, gastrointestinal symptoms may also be present. In patients under 5 or 65 and older, fever may not be prominent.

NATIONAL FLUWATCH DEFINITIONS FOR INFLUENZA ACTIVITY LEVELS

No activity	No laboratory-confirmed influenza detections in the reporting week, however,			
	sporadically occurring ILI* may be reported			
Sporadic	Sporadically occurring ILI* and lab confirmed influenza detection(s) with no			
	outbreaks detected within the influenza surveillance region			
Localized	(1) Evidence of increased ILI* and			
	(2) lab confirmed influenza detection(s) together with			
	(3) outbreaks occurring in schools, hospitals, residential institutions and/or			
	other types of facilities occurring in less than 50% of the influenza			
	surveillance region			
Widespread	(1) Evidence of increased ILI* and			
	(2) lab confirmed influenza detection(s) together with			
	(3) outbreaks occurring in schools, hospitals, residential institutions and/or			
	other types of facilities occurring in greater than or equal to 50% of the			
	influenza surveillance region			

LINKS TO OTHER WEEKLY INFLUENZA REPORTING BODIES

Canada: http://www.phac-aspc.gc.ca/fluwatch/

World: https://www.who.int/influenza/surveillance_monitoring/updates/latest_update_GIP_surveillance_monitoring/updates/latest_update_GIP_surveillance_monitoring/updates/latest_update_GIP_surveillance_monitoring/updates/latest_update_GIP_surveillance_monitoring/updates/latest_update_GIP_surveillance_monitoring/updates/latest_update_GIP_surveillance_monitoring/updates/latest_update_GIP_surveillance_monitoring/updates/latest_update_GIP_surveillance_monitoring/updates/latest_update_GIP_surveillance_monitoring/updates/latest_update_GIP_surveillance_monitoring/updates/latest_update_GIP_surveillance_monitoring/updates/latest_update_GIP_surveillance_monitoring/updates/latest_update_GIP_surveillance_monitoring/updates/latest_update_GIP_surveillance_monitoring/updates/latest_update_GIP_surveillance_monitoring/updates/latest_updates/lates_updates/latest_update

e/en/index.html

US: www.cdc.gov/flu/weekly