

RESPIRATORY WATCH

Week 16 (April 14, 2019 to April 20, 2019)*

IN SUMMARY...

Ac	tivity levels**			
•	Eastern and Central Zones have localized activity. Northern and Western Zones have sporadic activity. There are 2 influenza outbreaks being reported this week and no schools reported an increased absenteeism rate.			
La	boratory-confirmed cases***			
•	There were 11 influenza A and 0 influenza B cases reported this week. There have been 718 laboratory confirmed cases of Influenza A and 13 laboratory confirmed cases of Influenza B reported during the 2018-2019 influenza season. Positive test results were received for Coronavirus, Parainfluenza and RSV.			
Se	verity			
•	There have been 68 ICU admissions in adults and 5 ICU admission in children (age group 0-19 years). There have been 52 deaths*** of laboratory confirmed influenza during the 2018-2019 influenza season. All deaths have been in adults.			
Syndromic surveillance				
•	The average ILI rate for Nova Scotia during this reporting period was 1.0. 95% of emergency rooms reported ILI data during this reporting period. St Anne's and Buchanan Memorial Community Health Centre did not report this week. *Reporting weeks run from Sunday to Saturday. The 2018-2019 influenza season is defined using PHAC's influenza surveillance weeks. This year runs from			

August 26, 2018 (Week 35) to August 28, 2019 (Week 34);

**Activity level data is obtained from CNPHI, see appendix for definitions;

***Deaths include individuals with a positive influenza test result, influenza may not have been the major contributing cause of death or hospitalization.

LABORATORY-CONFIRMED INFLUENZA CASES

Figure 1: Number of laboratory confirmed influenza cases by report week, 2018-2019 season, with trend-line comparison to 2017-2018 season, Nova Scotia

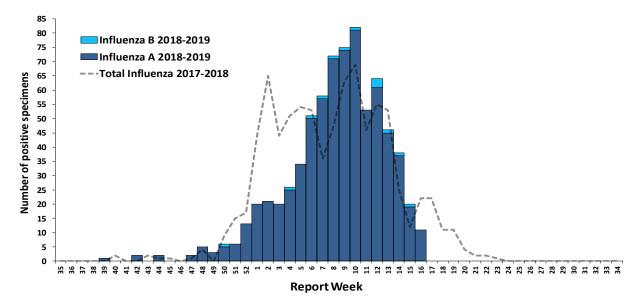


Table 1: Number of laboratory-confirmed influenza cases by zone, current week and cumulative 2018-2019 season in Nova Scotia

ZONE	CURRENT WEEK			CUMULATIVE 2018-2019		
ZONE	TOTAL	INFLUENZA A	INFLUENZA B	TOTAL	INFLUENZA A	INFLUENZA B
Western	6	6	0	134	134	0
Northern	1	1	0	118	117	1
Eastern	1	1	0	132	131	1
Central	3	3	0	347	336	11
Nova Scotia Total	11	11	0	731	718	13

 Table 2: Number of laboratory-confirmed influenza cases by age group, current week and cumulative 2018-2019 season in Nova Scotia

AGE	CURRENT WEEK			CUMULATIVE 2018-2019		
	TOTAL	INFLUENZA A	INFLUENZA B	TOTAL	INFLUENZA A	INFLUENZA B
0-4	0	0	0	71	69	2
5-19	0	0	0	68	67	1
20-44	0	0	0	102	97	5
45-64	2	2	0	173	172	1
65+	9	9	0	317	313	4
Nova Scotia Total	11	11	0	731	718	13

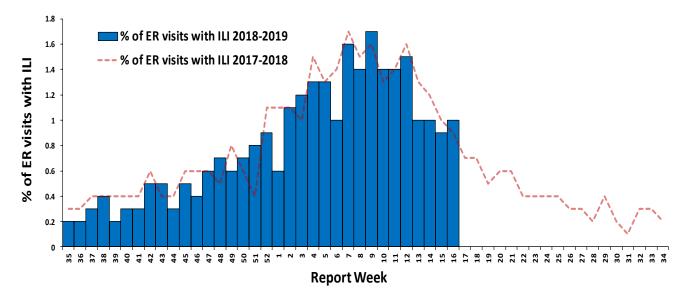
Table 3: Hospitalizations, ICU admissions and deaths for influenza positive patients, current week and cumulative, 2018-2019 season, Nova Scotia

	CURRENT WEEK			CUMULATIVE 2018-2019		
TOTAL		INFLUENZA A	INFLUENZA B	TOTAL	INFLUENZA A	INFLUENZA B
Hospitalized	6	6	0	339	332	7
Hospitalized - ICU	2	2	0	73	73	0
Deceased*	2	2	0	52	51	1
Nova Scotia Total	10	10	0	464	456	8

*Deaths include individuals with a positive influenza test result, influenza may not have been the major contributing cause of death or hospitalization.

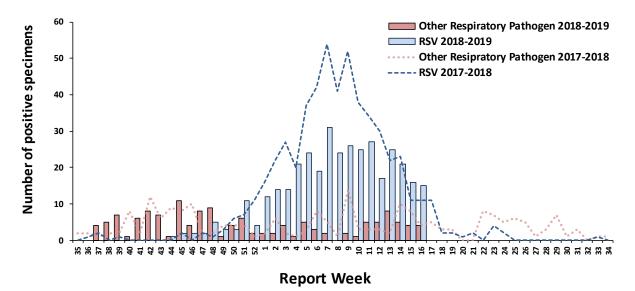
SYNDROMIC SURVEILLANCE

Figure 2: Percentage of emergency room visits due to ILI by report week, 2018-2019 season, with trend-line comparison to 2017-2018 season, Nova Scotia



OTHER RESPIRATORY PATHOGENS

Figure 3: Number of positive specimens tested for other respiratory pathogens* and RSV by report week, 2018-2019 season, with trend-line comparison to 2017-2018 season, Nova Scotia



* Other respiratory pathogen includes Adenovirus, Bocavirus, Chlamydophila pneumonia, Coronovirus, Enterovirus, Metapneumovirus, Mycoplasma pneumoniae, Parainfluenza, Pertussis, Rhinovirus. Note that data for this figure is obtained from provincial laboratories.

AGE GROUP	2018-2019
0-5 months	98
6-11 months	38
12-23 months	43
2-5 years	50
6-15 years	12
16-65 years	46
65+ years	77
Nova Scotia Total	364

Table 4: Number of positive RSV specimens by age group, 2018-2019 season, Nova Scotia

Table 5: Number of positive specimens tested for other respiratory pathogens, current reportweek and cumulative season, Nova Scotia, 2018–2019

Pathogen	CURRENT WEEK (n positive)	CUMULATIVE 2018-2019
Adenovirus	0	0
Bocavirus	0	0
Chlamydophila pneumoniae	0	4
Coronavirus	2	11
Enterovirus	0	1
Metapneumovirus	0	8
Mycoplasma pneumoniae	0	19
Parainfluenza	2	29
Pertussis	0	3
Respiratory Syncytial Virus	15	364
Rhinovirus	0	62

APPENDIX: DEFINITIONS USED IN INFLUENZA SURVEILLANCE, AND USEFUL LINKS, 2018-2019

ACRONYM LIST

CNPHI Canadian Network for Public Health Intelligence

- ICU Intensive care unit
- ILI Influenza-like illness
- **RSV** Respiratory syncytial virus

ILI CASE DEFINITION

Acute onset of respiratory illness with fever and cough and with one or more of the following – sore throat, arthralgia, myalgia or prostration which is likely due to influenza. In children under 5, gastrointestinal symptoms may also be present. In patients under 5 or 65 and older, fever may not be prominent.

NATIONAL FLUWATCH DEFINITIONS FOR INFLUENZA ACTIVITY LEVELS

No activity	No laboratory-confirmed influenza detections in the reporting week, however,					
	sporadically occurring ILI* may be reported					
Sporadic	Sporadically occurring ILI* and lab confirmed influenza detection(s) with no					
	outbreaks detected within the influenza surveillance region					
Localized (1) Evidence of increased ILI* and						
	(2) lab confirmed influenza detection(s) together with					
	(3) outbreaks occurring in schools, hospitals, residential institutions and/or					
	other types of facilities occurring in less than 50% of the influenza					
	surveillance region					
Widespread	(1) Evidence of increased ILI* and					
	(2) lab confirmed influenza detection(s) together with					
	(3) outbreaks occurring in schools, hospitals, residential institutions and/or					
	other types of facilities occurring in greater than or equal to 50% of the					
	influenza surveillance region					

LINKS TO OTHER WEEKLY INFLUENZA REPORTING BODIES

Canada: <u>http://www.phac-aspc.gc.ca/fluwatch/</u> World:<u>https://www.who.int/influenza/surveillance_monitoring/updates/latest_update_GIP_surveillance_e/en/index.html</u> US: www.cdc.gov/flu/weekly