

RESPIRATORY WATCH

Week 49 (December 1 to December 7, 2019)

In summary...

Activity levels**

- Eastern Zone is reporting sporadic activity, while all other zones have no activity.
- There are no influenza outbreaks being reported this week and only one school has reported an increased absenteeism rate of more than 10%.

Laboratory-confirmed cases***

- There are no influenza A and 1 influenza B cases reported this week. There have been 3 laboratory confirmed cases of Influenza A and 2 laboratory confirmed case of Influenza B reported during the 2019-2020 influenza season.
- Positive results were received for enterovirus/rhinovirus, mycoplasma pneumoniae, and RSV.

Severity

• There have been 0 ICU admissions in adults and 0 ICU admissions in children (age group 0-19 years). There have been 0 deaths*** of laboratory confirmed influenza during the 2019-2020 influenza season.

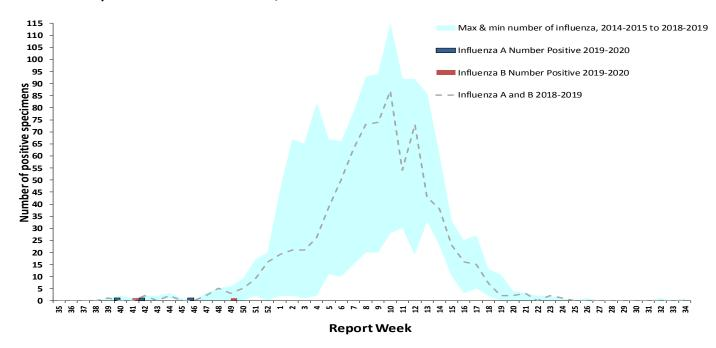
Syndromic surveillance

- The average ILI rate for Nova Scotia during this reporting period was **0.8**.
- 97.5% of emergency rooms reported ILI data during this reporting period. St. Anne's Hospital did not report this week.

Notes: *Reporting weeks run from Sunday to Saturday. The 2019-2020 influenza season is defined using PHAC's influenza surveillance weeks. This year runs from August 25, 2019 (Week 35) to August 22, 2020 (Week 34);

LABORATORY-CONFIRMED INFLUENZA CASES

Figure 1: Number of laboratory confirmed influenza cases by report week, 2019-2020 season, with trend-line comparison to 2018-2019 season, Nova Scotia



 $[\]hbox{**Activity level data is obtained from CNPHI, see appendix for definitions;}$

^{***}Deaths include individuals with a positive influenza test result, influenza may not have been the major contributing cause of death or hospitalization.

Table 1: Number of laboratory-confirmed influenza cases by zone, current week and cumulative 2019-2020 season in Nova Scotia

ZONE	CURRENT WEEK			CUMULATIVE 2019-2020		
ZONE	TOTAL	INFLUENZA A	INFLUENZA B	TOTAL	INFLUENZA A	INFLUENZA B
Western	0	0	0	0	0	0
Northern	0	0	0	0	0	0
Eastern	1	0	1	2	0	2
Central	0	0	0	3	3	0
Nova Scotia Total	1	0	1	5	3	2

Table 2: Number of laboratory-confirmed influenza cases by age group, current week and cumulative 2019-2020 season in Nova Scotia

AGE	CURRENT WEEK			CUMULATIVE 2019-2020		
AGE	TOTAL	INFLUENZA A	INFLUENZA B	TOTAL	INFLUENZA A	INFLUENZA B
0-4	1	0	1	1	0	1
5-19	0	0	0	1	0	1
20-44	0	0	0	0	0	0
45-64	0	0	0	0	0	0
65+	0	0	0	3	3	0
Nova Scotia Total	1	0	1	5	3	2

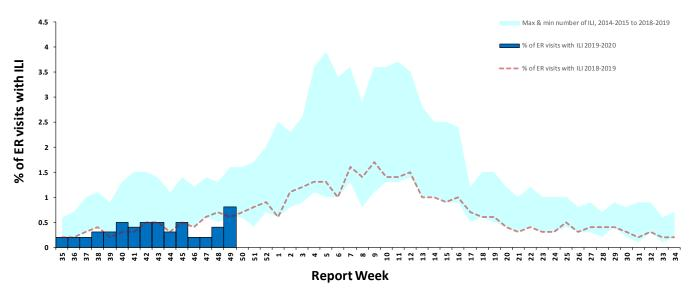
Table 3: Hospitalizations, ICU admissions and deaths for influenza positive patients, current week and cumulative, 2019-2020 season, Nova Scotia

	CURRENT WEEK			CUMULATIVE 2019-2020		
	TOTAL	INFLUENZA A	INFLUENZA B	TOTAL	INFLUENZA A	INFLUENZA B
Hospitalized	0	0	0	3	2	1
Hospitalized - ICU	0	0	0	0	0	0
Deceased*	0	0	0	0	0	0
Nova Scotia Total	0	0	0	3	2	1

^{*}Deaths include individuals with a positive influenza test result, influenza may not have been the major contributing cause of death or hospitalization.

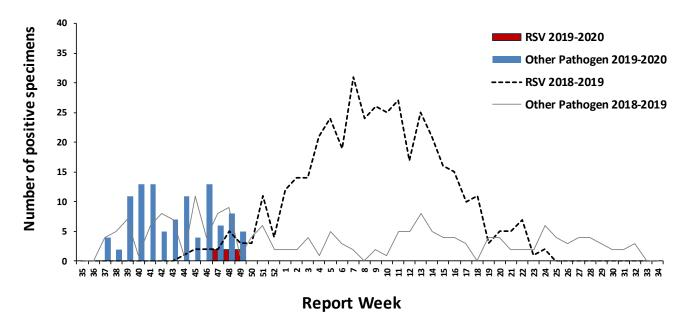
SYNDROMIC SURVEILLANCE

Figure 2: Percentage of emergency room visits due to ILI by report week, 2019-2020 season, with trend-line comparison to 2018-2019 season, Nova Scotia



OTHER RESPIRATORY PATHOGENS

Figure 3: Number of positive specimens tested for other respiratory pathogens* and RSV by report week, 2019-2020 season, with trend-line comparison to 2018-2019 season, Nova Scotia



^{*} Other respiratory pathogen includes Adenovirus, Bocavirus, Chlamydophila pneumonia, Coronovirus, Enterovirus, Metapneumovirus, Mycoplasma pneumoniae, Parainfluenza, Pertussis, Rhinovirus.

Note that data for this figure is obtained from provincial laboratories.

Table 4: Number of positive RSV specimens by age group, 2019-2020 season, Nova Scotia

AGE GROUP	2019-2020
0-5 months	0
6-11 months	1
12-23 months	2
2-5 years	2
6-15 years	0
16-65 years	1
65+ years	0
Nova Scotia Total	6

Table 5: Number of positive specimens tested for other respiratory pathogens, current report week and cumulative season, Nova Scotia, 2019–2020

Pathogen	CURRENT WEEK	CUMULATIVE 2019-2020
	(n positive)	
Adenovirus	0	5
Bocavirus	0	0
Chlamydophila pneumoniae	0	0
Coronavirus	0	0
Enterovirus/Rhinovirus	4	56
Metapneumovirus	0	0
Mycoplasma pneumoniae	1	23
Parainfluenza	0	14
Pertussis	0	4
Respiratory Syncytial Virus	2	6

APPENDIX: DEFINITIONS USED IN INFLUENZA SURVEILLANCE, AND USEFUL LINKS, 2019-2020

ACRONYM LIST

CNPHI Canadian Network for Public Health Intelligence

ICU Intensive care unitILI Influenza-like illnessRSV Respiratory syncytial virus

ILI CASE DEFINITION

Acute onset of respiratory illness with fever and cough and with one or more of the following – sore throat, arthralgia, myalgia or prostration which is likely due to influenza. In children under 5, gastrointestinal symptoms may also be present. In patients under 5 or 65 and older, fever may not be prominent.

NATIONAL FLUWATCH DEFINITIONS FOR INFLUENZA ACTIVITY LEVELS

No activity	No laboratory-confirmed influenza detections in the reporting week, however,		
	sporadically occurring ILI* may be reported		
Sporadic	Sporadically occurring ILI* and lab confirmed influenza detection(s) with no		
	outbreaks detected within the influenza surveillance region		
Localized	(1) Evidence of increased ILI* and		
	(2) lab confirmed influenza detection(s) together with		
	(3) outbreaks occurring in schools, hospitals, residential institutions and/or		
	other types of facilities occurring in less than 50% of the influenza		
	surveillance region		
Widespread	(1) Evidence of increased ILI* and		
	(2) lab confirmed influenza detection(s) together with		
	(3) outbreaks occurring in schools, hospitals, residential institutions and/or		
	other types of facilities occurring in greater than or equal to 50% of the		
	influenza surveillance region		

LINKS TO OTHER WEEKLY INFLUENZA REPORTING BODIES

Canada: http://www.phac-aspc.gc.ca/fluwatch/

World: <a href="https://www.who.int/influenza/surveillance_monitoring/updates/latest_update_GIP_surveillance_monitoring/updates/latest_update_GIP_surveillance_monitoring/updates/latest_update_GIP_surveillance_monitoring/updates/latest_update_GIP_surveillance_monitoring/updates/latest_update_GIP_surveillance_monitoring/updates/latest_update_GIP_surveillance_monitoring/updates/latest_update_GIP_surveillance_monitoring/updates/latest_update_GIP_surveillance_monitoring/updates/latest_update_GIP_surveillance_monitoring/updates/latest_update_GIP_surveillance_monitoring/updates/latest_update_GIP_surveillance_monitoring/updates/latest_update_GIP_surveillance_monitoring/updates/latest_update_GIP_surveillance_monitoring/updates/latest_update_GIP_surveillance_monitoring/updates/latest_update_GIP_surveillance_monitoring/updates/latest_updates/lates_updates/latest_updates/latest_updates/latest_updates/latest_updates/latest_updates/latest_updates/latest_updates/latest_updates/latest_updates/latest_updates/latest_updates/latest_updates/latest_updates/latest_updates/latest_updates/latest_updates/late

e/en/index.html

US: www.cdc.gov/flu/weekly