

RESPIRATORY WATCH

Week 6 (February 2 to February 8, 2020)

In Summary...

Activity levels**

- Central, Northern and Western Zones are reporting localized activity during this reporting period.
 Eastern is reporting sporadic activity.
- There were no new influenza outbreaks reported during this week and schools in 3 Zones have reported increased absenteeism rates of more than 10%.

Laboratory-confirmed cases*

- There have been 11 influenza A and 17 influenza B cases reported during this report week. There have been 63 laboratory confirmed cases of Influenza A and 76 laboratory confirmed case of Influenza B reported during the 2019-2020 influenza season.
- Positive results were received for Adenovirus, Bocavirus, Coronavirus (EXCLUDES novel coronavirus 2019-nCoV), Metapneumovirus, Pertussis, and RSV.

Severity

- There have been 5 ICU admissions in adults and 3 ICU admissions in children (age group 0-19 years).
- There have been 3 deaths*** of laboratory confirmed influenza during the 2019-2020 influenza season in adults. There have been 0 deaths*** of laboratory confirmed influenza in children (age group 0-19 years).

Novel Coronavirus (2019-nCoV)****

• There have been no cases of 2019-nCoV reported during this report week. In total, there have been 4 individuals under investigation and lab results were negative.

Syndromic surveillance

- The ILI rate for Nova Scotia for the current week is 1.6
- **95%** of emergency rooms reported ILI data during this reporting period. Northside General Hospital and St. Anne's Hospital did not report this week.

Notes: *Reporting weeks run from Sunday to Saturday. The 2019-2020 influenza season is defined using PHAC's influenza surveillance weeks. This year runs from August 25, 2019 (Week 35) to August 22, 2020 (Week 34);

^{**}Activity level data is obtained from CNPHI, see appendix for definitions.

^{***}Deaths include individuals with a positive influenza test result, influenza may not have been the major contributing cause of death or hospitalization.

^{****} Novel Coronavirus (2019-nCoV) case definitions, see appendix.

LABORATORY-CONFIRMED INFLUENZA CASES

Figure 1: Number of laboratory confirmed influenza cases by report week, 2019-2020 season, with trend-line comparison to 2018-2019 season, Nova Scotia

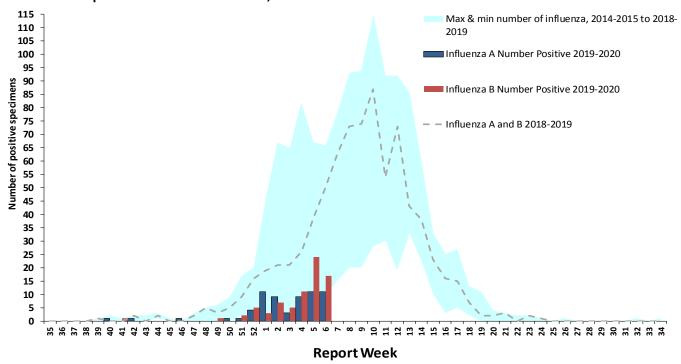


Table 1: Number of laboratory-confirmed influenza cases by zone, current week and cumulative 2019-2020 season in Nova Scotia

ZONE	CURRENT WEEK			CUMULATIVE 2019-2020		
	TOTAL	INFLUENZA A	INFLUENZA B	TOTAL	INFLUENZA A	INFLUENZA B
Western	1	0	1	23	19	4
Northern	7	3	4	28	8	20
Eastern	1	0	1	14	1	13
Central	19	8	11	74	35	39
Nova Scotia Total	28	11	17	139	63	76

Table 2: Number of laboratory-confirmed influenza cases by age group, current week and cumulative 2019-2020 season in Nova Scotia

AGE	CURRENT WEEK			CUMULATIVE 2019-2020		
AGE	TOTAL	INFLUENZA A	INFLUENZA B	TOTAL	INFLUENZA A	INFLUENZA B
0-4	8	4	4	28	7	21
5-19	10	1	9	34	5	29
20-44	2	0	2	26	6	20
45-64	5	3	2	18	15	3
65+	3	3	0	33	30	3
Nova Scotia Total	28	11	17	139	63	76

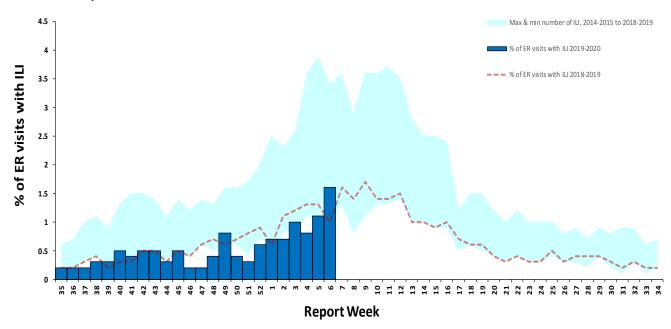
Table 3: Hospitalizations, ICU admissions and deaths for influenza positive patients, current week and cumulative, 2019-2020 season, Nova Scotia

	CURRENT WEEK			CUMULATIVE 2019-2020		
	TOTAL	INFLUENZA A	INFLUENZA B	TOTAL	INFLUENZA A	INFLUENZA B
Hospitalized	9	6	3	50	31	19
Hospitalized - ICU	1	1	0	8	5	3
Deceased*	0	0	0	3	3	0
Nova Scotia Total	10	7	3	61	39	22

^{*}Deaths include individuals with a positive influenza test result, influenza may not have been the major contributing cause of death or hospitalization.

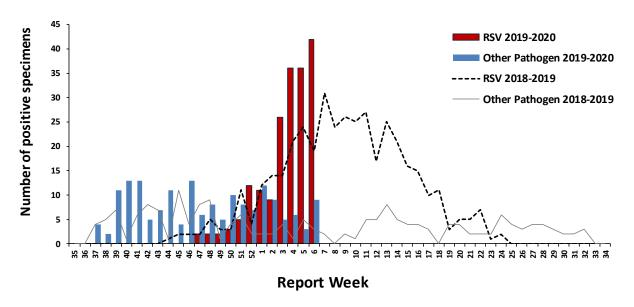
SYNDROMIC SURVEILLANCE

Figure 2: Percentage of emergency room visits due to ILI by report week, 2019-2020 season, with trend-line comparison to 2018-2019 season, Nova Scotia



OTHER RESPIRATORY PATHOGENS

Figure 3: Number of positive specimens tested for other respiratory pathogens* and RSV by report week, 2019-2020 season, with trend-line comparison to 2018-2019 season, Nova Scotia



^{*} Other respiratory pathogen includes Adenovirus, Bocavirus, Chlamydophila pneumonia, Coronovirus, Enterovirus, Metapneumovirus, Mycoplasma pneumoniae, Parainfluenza, Pertussis, Rhinovirus.

Note that data for this figure is obtained from provincial laboratories.

Table 4: Number of positive RSV specimens by age group, 2019-2020 season, Nova Scotia

AGE GROUP	2019-2020
0-5 months	46
6-11 months	23
12-23 months	49
2-5 years	41
6-15 years	3
16-65 years	6
65+ years	18
Nova Scotia Total	186

Table 5: Number of positive specimens tested for other respiratory pathogens, current report week and cumulative season, Nova Scotia, 2019–2020

Pathogen	CURRENT WEEK (n positive)	CUMULATIVE 2019-2020
Adenovirus	1	8
Bocavirus	1	1
Chlamydophila pneumoniae	0	0
Coronavirus*	1	6
Enterovirus/Rhinovirus	0	73
Metapneumovirus	3	7
Mycoplasma pneumoniae	0	43
Parainfluenza	0	21
Pertussis	3	12
Respiratory Syncytial Virus	42	186

^{*}EXCLUDES novel coronavirus 2019-nCoV

Table 6: Number of specimens tested for novel coronavirus (2019-nCoV), cumulative season, Nova Scotia, 2019–2020

Cooo	Lab Results				
Case	Pending	Negative	Positive	Total	
Number of lab tests	0	4	0	4	

APPENDIX: DEFINITIONS USED IN INFLUENZA SURVEILLANCE, AND USEFUL LINKS, 2019-2020

ACRONYM LIST

CNPHI Canadian Network for Public Health Intelligence

ICU Intensive care unitILI Influenza-like illnessRSV Respiratory syncytial virus

ILI CASE DEFINITION

Acute onset of respiratory illness with fever and cough and with one or more of the following – sore throat, arthralgia, myalgia or prostration which is likely due to influenza. In children under 5, gastrointestinal symptoms may also be present. In patients under 5 or 65 and older, fever may not be prominent.

NOVEL CORONAVIRUS (2019-NCOV) CASE DEFINITION

https://www.canada.ca/en/public-health/services/diseases/2019-novel-coronavirus-infection/health-professionals/national-case-definition.html

NATIONAL FLUWATCH DEFINITIONS FOR INFLUENZA ACTIVITY LEVELS

No activity	No laboratory-confirmed influenza detections in the reporting week, however,
	sporadically occurring ILI* may be reported
Sporadic	Sporadically occurring ILI* and lab confirmed influenza detection(s) with no
	outbreaks detected within the influenza surveillance region
Localized	(1) Evidence of increased ILI* and
	(2) lab confirmed influenza detection(s) together with
	(3) outbreaks occurring in schools, hospitals, residential institutions and/or
	other types of facilities occurring in less than 50% of the influenza
	surveillance region
Widespread	(1) Evidence of increased ILI* and
	(2) lab confirmed influenza detection(s) together with
	(3) outbreaks occurring in schools, hospitals, residential institutions and/or
	other types of facilities occurring in greater than or equal to 50% of the
	influenza surveillance region

LINKS TO OTHER WEEKLY INFLUENZA REPORTING BODIES

Canada: http://www.phac-aspc.gc.ca/fluwatch/

World:https://www.who.int/influenza/surveillance monitoring/updates/latest update GIP surveillance

e/en/index.html

US: www.cdc.gov/flu/weekly