

RESPIRATORY WATCH

Week 14 (March 29 to April 4, 2020)

In Summary...

Activity levels**

• Central, Northern and Western Zones are reporting sporadic activity. No activity reported in Eastern Zone.

Laboratory-confirmed cases*

- There have been 2 influenza A and 7 influenza B cases reported during this report week. There have been 186 laboratory confirmed cases of Influenza A and 242 laboratory confirmed cases of Influenza B reported during the 2019-2020 influenza season.
- Positive results were received for Enterovirus/Rhinovirus, Pertussis and RSV.

Severity

- There have been 14 ICU admissions in adults and 4 ICU admissions in children (age group 0-19 years).
- There have been 6 deaths*** of laboratory confirmed influenza during the 2019-2020 influenza season in adults. There have been 0 deaths*** of laboratory confirmed influenza in children (age group 0-19 years).

Novel Coronavirus (COVID-19)

• For the most recent numbers for COVID-19 please refer to https://novascotia.ca/coronavirus/#cases

Syndromic surveillance

• The ILI rate for Nova Scotia for the current week is 1.5.

Notes: *Reporting weeks run from Sunday to Saturday. The 2019-2020 influenza season is defined using PHAC's influenza surveillance weeks. This year runs from August 25, 2019 (Week 35) to August 22, 2020 (Week 34);

**Activity level data is obtained from CNPHI, see appendix for definitions.

***Deaths include individuals with a positive influenza test result, influenza may not have been the major contributing cause of death or hospitalization.

LABORATORY-CONFIRMED INFLUENZA CASES

Figure 1: Number of laboratory confirmed influenza cases by report week, 2019-2020 season, with trend-line comparison to 2018-2019 season, Nova Scotia

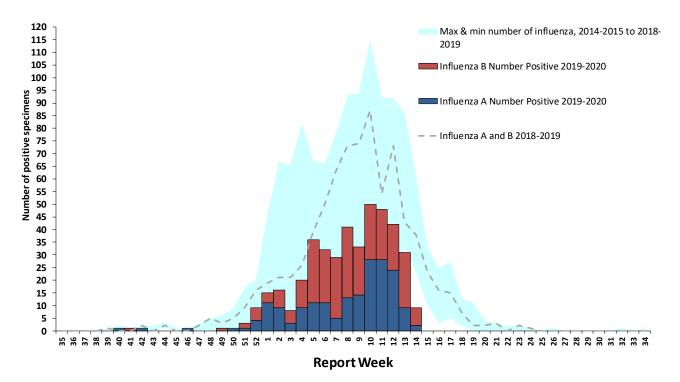


Table 1: Number of laboratory-confirmed influenza cases by zone, current week and cumulative 2019-2020 season in Nova Scotia

ZONE	CURRENT WEEK			CUMULATIVE 2019-2020		
ZONE	TOTAL	INFLUENZA A	INFLUENZA B	TOTAL	INFLUENZA A	INFLUENZA B
Western	4	2	2	94	56	38
Northern	3	0	3	100	32	68
Eastern	0	0	0	32	16	16
Central	2	0	2	202	82	120
Nova Scotia Total	9	2	7	428	186	242

AGE	CURRENT WEEK			CUMULATIVE 2019-2020		
	TOTAL	INFLUENZA A	INFLUENZA B	TOTAL	INFLUENZA A	INFLUENZA B
0-4	2	0	2	76	19	57
5-19	1	0	1	95	18	77
20-44	4	1	3	93	27	66
45-64	1	0	1	65	44	21
65+	1	1	0	99	78	21
Nova Scotia Total	9	2	7	428	186	242

 Table 2: Number of laboratory-confirmed influenza cases by age group, current week and cumulative 2019-2020 season in Nova Scotia

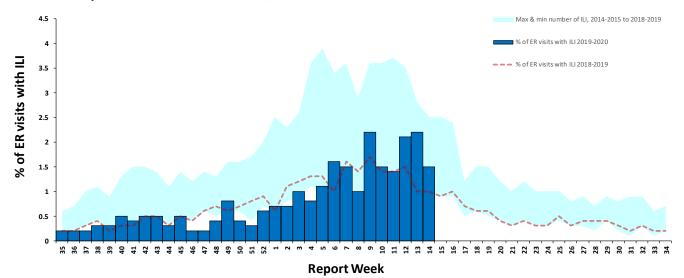
Table 3: Hospitalizations, ICU admissions and deaths for influenza positive patients, current week and cumulative, 2019-2020 season, Nova Scotia

	CURRENT WEEK			CUMULATIVE 2019-2020		
	TOTAL	INFLUENZA A	INFLUENZA B	TOTAL	INFLUENZA A	INFLUENZA B
Hospitalized	0	0	0	113	71	42
Hospitalized - ICU	0	0	0	18	11	7
Deceased*	0	0	0	6	6	0
Nova Scotia Total	0	0	0	137	88	49

*Deaths include individuals with a positive influenza test result, influenza may not have been the major contributing cause of death or hospitalization.

SYNDROMIC SURVEILLANCE

Figure 2: Percentage of emergency room visits due to ILI by report week, 2019-2020 season, with trend-line comparison to 2018-2019 season, Nova Scotia



OTHER RESPIRATORY PATHOGENS

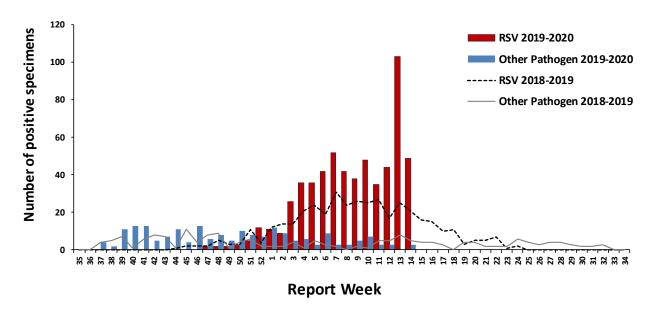


Figure 3: Number of positive specimens tested for other respiratory pathogens* and RSV by report week, 2019-2020 season, with trend-line comparison to 2018-2019 season, Nova Scotia

* Other respiratory pathogen includes Adenovirus, Bocavirus, Chlamydophila pneumonia, Coronovirus, Enterovirus, Metapneumovirus, Mycoplasma pneumoniae, Parainfluenza, Pertussis, Rhinovirus. Note that data for this figure is obtained from provincial laboratories.

AGE GROUP	2019-2020
0-5 months	126
6-11 months	80
12-23 months	91
2-5 years	85
6-15 years	13
16-65 years	72
65+ years	130
Nova Scotia Total	597

Table 5: Number of positive specimens tested for other respiratory pathogens, current report week and cumulative season, Nova Scotia, 2019–2020

Pathogen	CURRENT WEEK (n positive)	CUMULATIVE 2019-2020
Adenovirus	0	10
Bocavirus	0	1
Chlamydophila pneumoniae	0	1
Coronavirus*	0	14
Enterovirus/Rhinovirus	1	80
Metapneumovirus	0	11
Mycoplasma pneumoniae	0	44
Parainfluenza	0	22
Pertussis	2	15
Respiratory Syncytial Virus	49	597

*EXCLUDES novel coronavirus 2019-nCoV

APPENDIX: DEFINITIONS USED IN INFLUENZA SURVEILLANCE, AND USEFUL LINKS, 2019-2020

ACRONYM LIST

CNPHI Canadian Network for Public Health Intelligence

- **ICU** Intensive care unit
- ILI Influenza-like illness
- **RSV** Respiratory syncytial virus

ILI CASE DEFINITION

Acute onset of respiratory illness with fever and cough and with one or more of the following – sore throat, arthralgia, myalgia or prostration which is likely due to influenza. In children under 5, gastrointestinal symptoms may also be present. In patients under 5 or 65 and older, fever may not be prominent.

NATIONAL FLUWATCH DEFINITIONS FOR INFLUENZA ACTIVITY LEVELS

No activity	No laboratory-confirmed influenza detections in the reporting week, however,			
	sporadically occurring ILI* may be reported			
Sporadic	Sporadically occurring ILI* and lab confirmed influenza detection(s) with no			
	outbreaks detected within the influenza surveillance region			
Localized	(1) Evidence of increased ILI* and			
	(2) lab confirmed influenza detection(s) together with			
	(3) outbreaks occurring in schools, hospitals, residential institutions and/or			
	other types of facilities occurring in less than 50% of the influenza			
	surveillance region			
Widespread	(1) Evidence of increased ILI* and			
	(2) lab confirmed influenza detection(s) together with			
	(3) outbreaks occurring in schools, hospitals, residential institutions and/or			
	other types of facilities occurring in greater than or equal to 50% of the			
	influenza surveillance region			

LINKS TO OTHER WEEKLY INFLUENZA REPORTING BODIES

Canada: <u>http://www.phac-aspc.gc.ca/fluwatch/</u>

World:<u>https://www.who.int/influenza/surveillance_monitoring/updates/latest_update_GIP_surveillance_e/en/index.html</u>

US: <u>www.cdc.gov/flu/weekly</u>