

RESPIRATORY WATCH

Week 47 (November 19, 2023 to November 25, 2023)

Highlights¹

The 2023-2024 season runs from August 27, 2023 to August 24, 2024

Activity levels

- Localized activity was reported in Northern Zone. Sporadic influenza activity was reported in Central Zone. No activity was reported in Eastern Zone and Western Zone.
- The number of COVID-19 PCR positives cases reported this week are similar last reporting week. Activity continues to be lower than during the same time period in 2022.
- There was an increase in RSV cases reported this week compared to last reporting week.

Laboratory-confirmed cases

- Influenza:
 - There were 14 new cases of Influenza A, and 1 new case of Influenza B reported during week
 47; there have been 67 cases of Influenza A and 7 cases of Influenza B reported since the start of the 2023-2024 season.
- COVID-19:
 - There were 366 new cases of COVID-19 reported during week 47; there have been 4331 laboratory confirmed cases of COVID-19 since the start of the 2023-2024 season.
- RSV:
 - There were 50 new cases of RSV reported during week 47; there have been 180 laboratory confirmed cases of RSV since the start of the 2023-2024 season.

Severity

- Influenza:
- During the 2023-2024 season there have been:
 - 7 hospitalizations (non-ICU)
 - 0 ICU admissions
 - 0 deaths
- COVID-19:
- During the 2023-2024 season there have been:
 - 280 hospitalizations (non-ICU) ²
 - 6 ICU admissions
 - 61 deaths

Outbreaks

- There were 7 new long term care facility outbreaks declared in this reporting period:
 - o 0 Influenza
 - o 7 COVID-19
 - o 0 RSV

Syndromic surveillance

The percentage of emergency department visits for influenza like illness (ILI) was 0.7% during this
reporting period.

¹ See Appendix for data notes.

² COVID-19 outcome data are currently undergoing a quality review. People who were wrongly identified as hospitalized were removed.

INFLUENZA

Figure 1: Laboratory-confirmed influenza cases by week (N=74), 2023-2024 season, with comparison to previous seasons, Nova Scotia³

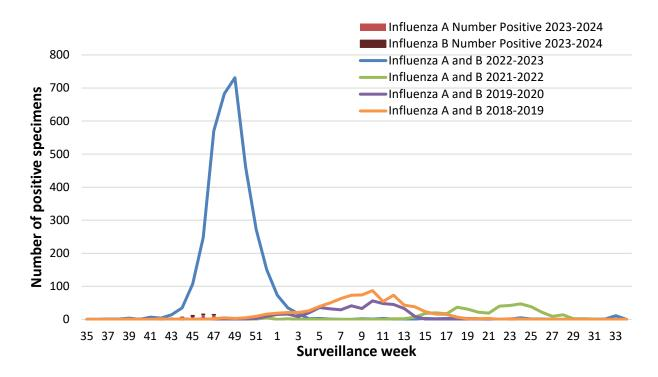


Table 1: Number of laboratory-confirmed influenza cases by zone, current reporting period and cumulative 2023-2024 season, Nova Scotia⁴

ZONE	CURRENT PERIOD			CUMULATIVE 2023-2024		
ZONE	INFLUENZA A	INFLUENZA B	TOTAL	INFLUENZA A	INFLUENZA B	TOTAL
Western	0	0	0	0	4	4
Northern	4	0	4	30	2	32
Eastern	0	0	0	6	0	6
Central	10	1	11	31	1	32
Nova Scotia Total	14	1	15	67	7	74

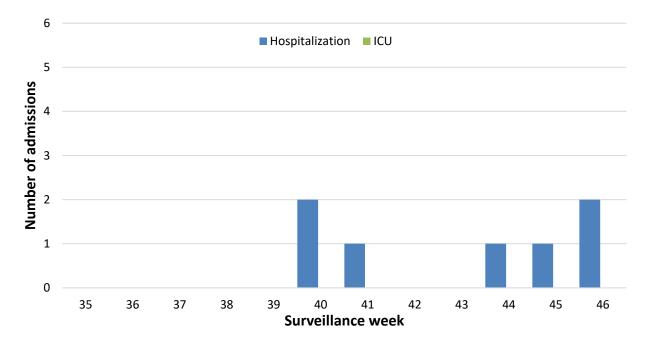
³ There were no reported influenza cases during the 2020-2021 season.

⁴ Influenza case data are subject to ongoing quality review. As a result, data from previous weeks might undergo modification as we make improvements.

Table 2: Number of laboratory-confirmed influenza cases by age group, current reporting period and cumulative 2023-2024 season, Nova Scotia

ACE (VEARS)	CURRENT PERIOD			CUMULATIVE 2023-2024		
AGE (YEARS)	INFLUENZA A	INFLUENZA B	TOTAL	INFLUENZA A	INFLUENZA B	TOTAL
0-4	3	0	3	7	2	9
5-19	2	0	2	8	2	10
20-44	3	0	3	16	0	16
45-64	0	0	0	11	0	11
65+	6	1	7	25	3	28
Nova Scotia Total	14	1	15	67	7	74

Figure 2. Number of influenza hospitalizations and ICU admissions by week, 2023-2024 season, Nova Scotia⁵

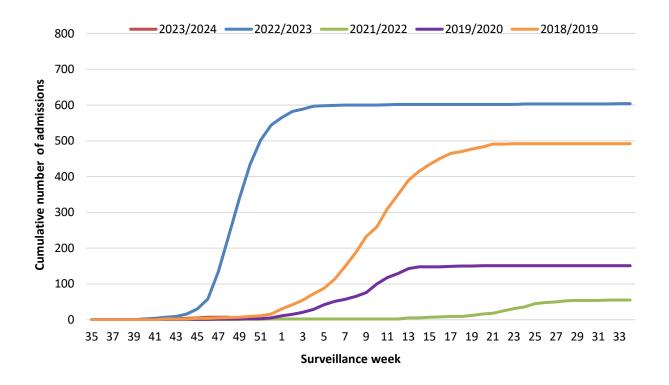


⁵ Due to influenza outcome reporting cycles, a data delay prevents reporting on the most recent surveillance week. If a case is hospitalized and moves to ICU in the same reporting week, they will appear in both the hospitalization and ICU columns for that week.

Table 3: Hospitalizations, ICU admissions, and deaths for influenza positive patients, based on most severe outcome, cumulative counts, 2023-2024 season, Nova Scotia⁶

ACE (1100ms)	CUMULATIVE 2023-2024			
AGE (years)	Hospitalizations	ICU	Deaths	
0-4	1	0	0	
5-19	0	0	0	
20-44	0	0	0	
45-64	2	0	0	
65+	4	0	0	
Nova Scotia Total	7	0	0	

Figure 3: Cumulative influenza hospitalizations and ICU admissions, by week, 2023-24 season compared to prior seasons, Nova Scotia⁷



⁶ In this table, only the most severe outcome for a case is included; numbers of hospitalizations and ICU admissions could therefore decline over time, if a person counted in one of those columns moves to a more severe outcome.

⁷ There were no reported cases of influenza during the 2020-2021 season.

COVID-19

Figure 4: Laboratory-confirmed COVID-19 cases by week (N=4331), 2023-2024 season, with comparison to previous season, Nova Scotia

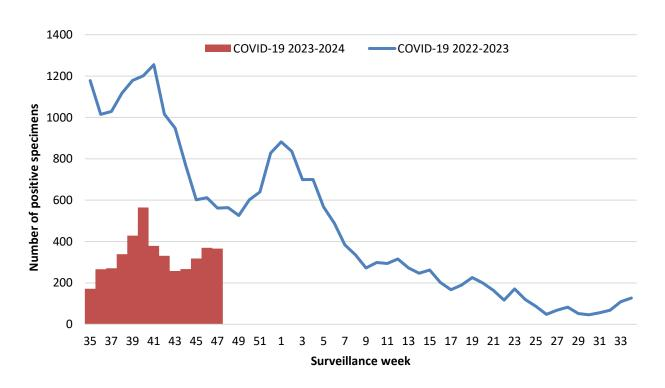


Table 4: Number of laboratory-confirmed COVID-19 cases by zone, current period and cumulative 2023-2024 season, Nova Scotia⁸

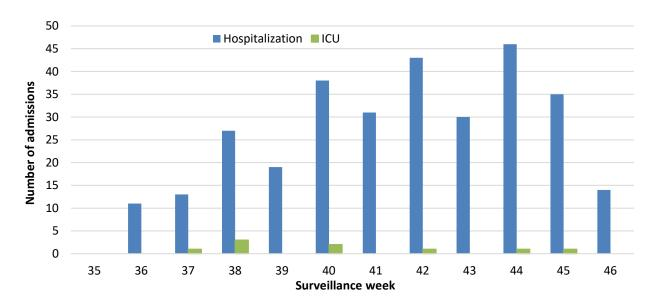
ZONE	CURRENT PERIOD	CUMULATIVE 2023-2024
Western	83	1002
Northern	90	842
Eastern	46	711
Central	147	1776
Nova Scotia Total	366	4331

⁸ COVID-19 case data are currently undergoing a quality review. As a result, data from previous weeks might undergo modification as we make improvements. Any labs that belong to people out of province will be removed once out of province status is known.

Table 5. Number of laboratory-confirmed COVID-19 cases by age group, current period and cumulative 2023-2024 season, Nova Scotia⁹

AGE (YEARS)	CURRENT PERIOD	CUMULATIVE 2023-2024
0-4	9	44
5-19	4	55
20-44	53	636
45-64	66	961
65+	234	2635
Nova Scotia Total	366	4331

Figure 5: Number of COVID-19 hospitalizations and ICU admissions by week, 2023-2024 season, Nova Scotia¹⁰



⁹ COVID-19 case data are currently undergoing a quality review. As a result, data from previous weeks might undergo modification as we make improvements. Any labs that belong to people out of province will be removed once out of province status is known.

¹⁰ Due to COVID-19 outcome reporting cycles, a data delay prevents reporting on the most recent surveillance week. If a case is hospitalized and moves to ICU in the same reporting week, they will appear in both the hospitalization and ICU columns for that week. COVID-19 outcome data are currently undergoing a quality review. As a result, data from previous weeks might be modified as we make improvements, and it is expected that COVID-19 outcomes are underreported for the most recent week.

Table 6: Hospitalizations, ICU admissions, and deaths for COVID-19 positive patients, cumulative counts, 2023-2024 season, Nova Scotia¹¹¹²

AGE (veers)	CUMULATIVE 2023-2024			
AGE (years)	Hospitalizations	ICU	Deaths	
0-4	2	0	0	
5-19	3	0	0	
20-44	6	1	0	
45-64	35	1	2	
65+	234	4	59	
Nova Scotia Total	280	6	61	

RSV

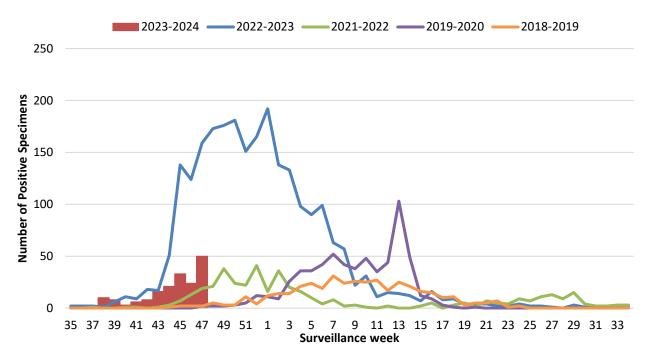
Table 7: Number of laboratory-confirmed RSV cases by age group, current reporting period and cumulative 2023-2024 season, Nova Scotia

AGE (YEARS)	CURRENT PERIOD	CUMULATIVE 2023-2024
0-5 months	7	32
6-11 months	8	10
12-23 months	6	21
2-4 years	15	53
5-19 years	3	7
20-64 years	6	22
65+ years	5	35
Nova Scotia Total	50	180

¹¹ In this table, only the most severe outcome for a case is included; numbers of hospitalizations and ICU admissions could therefore decline over time, if a person counted in one of those columns moves to a more severe outcome. COVID-19 outcome data are currently undergoing a quality review. As a result, data from previous weeks might be modified as we make improvements, and it is expected that COVID-19 outcomes are underreported for the most recent week.

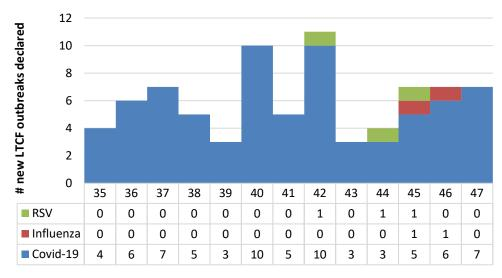
¹² During the 2022-2023 season, there were 613 hospitalizations, 88 ICU and 143 deaths linked to COVID-19 within the same timeframe (week 35-47).

Figure 6: Laboratory-confirmed RSV cases by week (N=180), 2023-2024 season, with comparison to previous seasons, Nova Scotia¹³



RESPIRATORY OUTBREAKS

Figure 7. Number of new long term care facility respiratory outbreaks by week and respiratory virus (influenza, COVID-19 and RSV), 2023-2024 season, Nova Scotia¹⁴

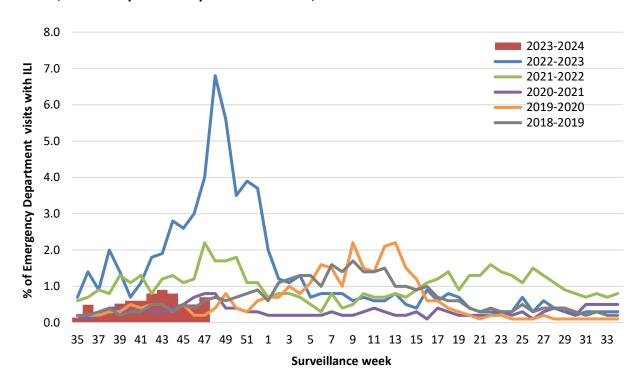


Surveillance week

¹³ There were no reported RSV cases during the 2020-2021 season. There has been a change in testing methods with the implementation of multiplex respiratory virus PCR. This may increase the number of cases detected. ¹⁴ Outbreak definitions can be found in the Appendix.

SYNDROMIC SURVEILLANCE

Figure 8: Percentage of emergency department visits due to ILI by report week, 2023-2024 season, with comparison to previous seasons, Nova Scotia



OTHER RESPIRATORY ILLNESS

Table 8: Number of positive specimens for other respiratory viruses, current reporting period and cumulative 2023-2024 season, Nova Scotia

PATHOGEN	CURRENT PERIOD	CUMULATIVE 2023-2024
Adenovirus	0	22
Bocavirus	0	0
Coronavirus*	0	0
Enterovirus/Rhinovirus	7	157
Metapneumovirus	1	2
Parainfluenza	1	26

*Excludes COVID-19

Week 47 (November 19, 2023 to November 25, 2023)

APPENDIX – DATA NOTES AND DEFINITIONS

DATA NOTES

- A surveillance week runs from Sunday to Saturday. Nova Scotia's 2023-2024 season is aligned with the Public Health Agency of Canada (PHAC) FluWatch surveillance weeks.
 - o This year runs from August 27, 2023 (Week 35) to August 24, 2024 (Week 34).
- Notifications of hospitalizations, ICU admissions, and deaths may lag; deaths are particularly
 affected. Additionally, data are incomplete for the most recent week because COVID-19 and
 influenza outcome reporting from public health occurs on Wednesdays. The most recent
 surveillance week is not included in graphs showing outcomes by week because of this.
- The definition for a COVID-19 hospitalization was changed in May 2023.
- A case can have more than one outcome (e.g., be hospitalized, and later move to the ICU); multiple outcomes per case are counted in graphs showing outcomes by week, where applicable.
- RSV is not a notifiable disease in Nova Scotia.
- Testing eligibility guidelines and the use of multiplex respiratory virus testing affect the number of cases identified and reported.
 - Because not everyone gets tested or is eligible for testing, the numbers reported here under-represent the true burden of disease in the community.
 - The implementation of multiplex testing has likely led to increased detection of cases of other respiratory pathogens, including RSV.

DEFINITIONS USED IN RESPIRATORY SURVEILLANCE, AND USEFUL LINKS, 2023-2024

See: Nova Scotia's Respiratory Response Plan

ACRONYM LIST

ICU Intensive care unit
ILI Influenza-like illness

RSV Respiratory syncytial virus

OUTBREAK DEFINITIONS

Lab Confirmed COVID-19 Outbreak

Two or more laboratory-confirmed resident cases, AND at least one is a facility acquired case, with all cases epidemiologically linked within the LTCF in a 10-day period

Lab Confirmed Influenza Outbreak

Two or more resident cases of ILI (influenza-like illness), where at least one is a laboratory confirmed case of influenza, within the LTCF in a 7-day period

Week 47 (November 19, 2023 to November 25, 2023)

Lab Confirmed Respiratory Syncytial Virus (RSV) Outbreak

Two or more symptomatic residents where at least one is a laboratory confirmed case of RSV, epidemiologically linked within the LTCF in a 7-day period

ILI CASE DEFINITION

Acute onset of respiratory illness with fever and cough and with one or more of the following – sore throat, arthralgia, myalgia or prostration which is likely due to influenza. In children under 5, gastrointestinal symptoms may also be present. In patients under 5 or 65 and older, fever may not be prominent.

NATIONAL FLUWATCH DEFINITIONS FOR INFLUENZA ACTIVITY LEVELS

No activity	No laboratory-confirmed influenza detections in the reporting week,
	however, sporadically occurring ILI* may be reported
Sporadic	Sporadically occurring ILI* and lab confirmed influenza detection(s) with
	no outbreaks detected within the influenza surveillance region
Localized	(1) Evidence of increased ILI* and
	(2) lab confirmed influenza detection(s) together with
	(3) outbreaks occurring in schools, hospitals, residential institutions
	and/or other types of facilities occurring in less than 50% of the
	influenza surveillance region
Widespread	(1) Evidence of increased ILI* and
	(2) lab confirmed influenza detection(s) together with
	(3) outbreaks occurring in schools, hospitals, residential institutions
	and/or other types of facilities occurring in greater than or equal to
	50% of the influenza surveillance region

OTHER CASE DEFINITIONS

See: Surveillance Guidelines | novascotia.ca

LINKS TO OTHER WEEKLY INFLUENZA REPORTS

Canada: Weekly influenza reports - Canada.ca

World: https://www.who.int/teams/global-influenza-programme/surveillance-and-

monitoring/influenza-updates/current-influenza-update

US: www.cdc.gov/flu/weekly