

RESPIRATORY WATCH

Week 1 (December 31, 2023 to January 06, 2024)

Highlights¹

The 2023-2024 season runs from August 27, 2023 to August 24, 2024

 Activity levels The number of Influenza PCR positives has continued to steadily rise since week 48. The number of COVID-19 PCR positives has declined compared to last week. Activity continues be lower than during the same time period in 2022/23. RSV has remained stable over the past two weeks. The number of PCR positives are lower than they were in the same period in the 2022/23 season. Laboratory-confirmed cases Influenza: There were 194 new cases of Influenza A, and 8 new cases of Influenza B reported during
 The number of COVID-19 PCR positives has declined compared to last week. Activity continues be lower than during the same time period in 2022/23. RSV has remained stable over the past two weeks. The number of PCR positives are lower than they were in the same period in the 2022/23 season. Laboratory-confirmed cases Influenza: There were 194 new cases of Influenza A, and 8 new cases of Influenza B reported during
 be lower than during the same time period in 2022/23. RSV has remained stable over the past two weeks. The number of PCR positives are lower than they were in the same period in the 2022/23 season. Laboratory-confirmed cases Influenza: There were 194 new cases of Influenza A, and 8 new cases of Influenza B reported during
 RSV has remained stable over the past two weeks. The number of PCR positives are lower than they were in the same period in the 2022/23 season. Laboratory-confirmed cases Influenza: There were 194 new cases of Influenza A, and 8 new cases of Influenza B reported during
 they were in the same period in the 2022/23 season. Laboratory-confirmed cases Influenza: There were 194 new cases of Influenza A, and 8 new cases of Influenza B reported during
 Laboratory-confirmed cases Influenza: There were 194 new cases of Influenza A, and 8 new cases of Influenza B reported during
 Influenza: There were 194 new cases of Influenza A, and 8 new cases of Influenza B reported during
• There were 194 new cases of Influenza A, and 8 new cases of Influenza B reported during
• • •
week 1; there have been 710 cases of Influenza A and 37 cases of Influenza B reported since
the start of the 2023-2024 season.
• COVID-19:
• There were 238 new cases of COVID-19 reported during week 1; there have been 6112
laboratory confirmed cases of COVID-19 since the start of the 2023-2024 season.
• RSV:
• There were 126 new cases of RSV reported during week 1; there have been 844 laboratory
confirmed cases of RSV since the start of the 2023-2024 season.
Severity
Influenza:
 During the 2023-2024 season there have been:
 144 hospitalizations (non-ICU)
8 ICU admissions
6 deaths
• COVID-19:
 During the 2023-2024 season there have been:
 565 hospitalizations (non-ICU)
44 ICU admissions
• 104 deaths
Outbreaks
• There were 9 new long term care facility outbreaks declared in this reporting period:
o 1 influenza
 5 COVID-19
• 3 RSV
Syndromic surveillance
• The percentage of emergency department visits for influenza like illness (ILI) was 0.8% during this
reporting period.

¹ See Appendix for data notes.

INFLUENZA

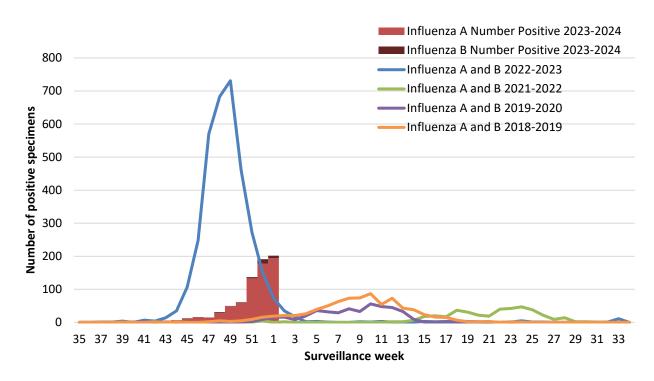


Figure 1: Laboratory-confirmed influenza cases by week (N=747), 2023-2024 season, with comparison to previous seasons, Nova Scotia²

 Table 1: Number of laboratory-confirmed influenza cases by zone, current reporting period and cumulative 2023-2024 season, Nova Scotia³

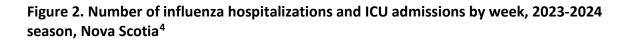
ZONE	CURRENT PERIOD		CUMULATIVE 2023-2024			
ZONE	INFLUENZA A INFLUENZA B TOTAL		INFLUENZA A	INFLUENZA B	TOTAL	
Western	26	2	28	76	12	88
Northern	46	0	46	253	6	259
Eastern	74	6	80	191	15	206
Central	48	0	48	190	4	194
Nova Scotia Total	194	8	202	710	37	747

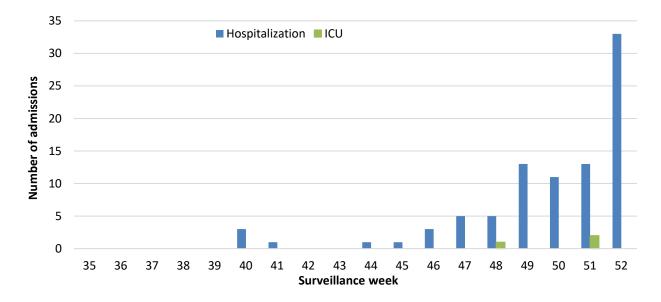
² There were no reported influenza cases during the 2020-2021 season.

³ Influenza case data are continuously entered and cleaned. Past-week data may be modified.

Table 2: Number of laboratory-confirmed influenza cases by age group, current reporting
period and cumulative 2023-2024 season, Nova Scotia

	CURRENT PERIOD		CUMULATIVE 2023-2024			
AGE (YEARS)	INFLUENZA A	INFLUENZA B	TOTAL	INFLUENZA A	INFLUENZA B	TOTAL
0-4	19	3	22	101	10	111
5-19	9	1	10	78	11	89
20-44	28	4	32	130	11	141
45-64	60	0	60	161	2	163
65+	78	0	78	240	3	243
Nova Scotia Total	194	8	202	710	37	747



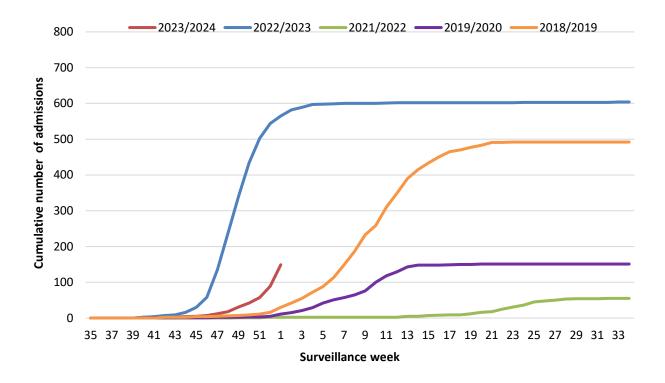


⁴ Due to influenza outcome reporting cycles, a data delay prevents reporting on the most recent surveillance week. If a case is hospitalized and moves to ICU in the same reporting week, they will appear in both the hospitalization and ICU columns for that week.

Table 3: Hospitalizations, ICU admissions, and deaths for influenza positive patients, based on most severe outcome, cumulative counts, 2023-2024 season, Nova Scotia⁵

	CUMULATIVE 2023-2024			
AGE (years)	Hospitalizations	ICU	Deaths	
0-4	11	0	0	
5-19	7	0	0	
20-44	10	2	1	
45-64	35	2	1	
65+	81	4	4	
Nova Scotia Total	144	8	6	

Figure 3: Cumulative influenza hospitalizations and ICU admissions, by week, 2023-24 season compared to prior seasons, Nova Scotia⁶



⁵ In this table, only the most severe outcome for a case is included; numbers of hospitalizations and ICU admissions could therefore decline over time, if a person counted in one of those columns moves to a more severe outcome. Influenza outcome data are continuously entered and cleaned. Past-week data may be modified.

⁶ There were no reported cases of influenza during the 2020-2021 season.

COVID-19

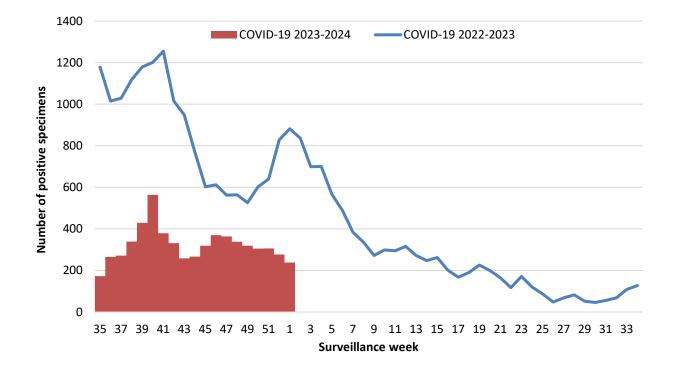


Figure 4: Laboratory-confirmed COVID-19 cases by week (N=6112), 2023-2024 season, with comparison to previous season, Nova Scotia

Table 4: Number of laboratory-confirmed COVID-19 cases by zone, current period and cumulative 2023-2024 season, Nova Scotia⁷

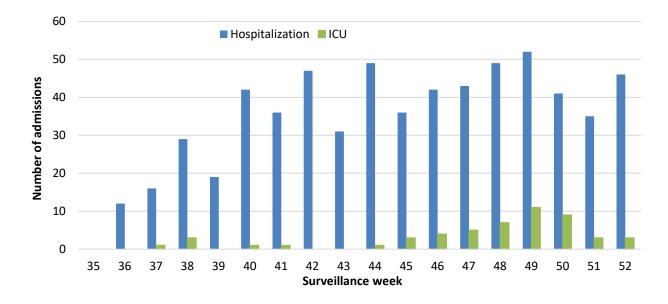
ZONE	CURRENT PERIOD	CUMULATIVE 2023-2024
Western	51	1362
Northern	36	1187
Eastern	37	1032
Central	114	2531
Nova Scotia Total	238	6112

⁷ COVID-19 case data are continuously entered and cleaned. Data from prior weeks may be modified.

Table 5. Number of laboratory-confirmed COVID-19 cases by age group, current period andcumulative 2023-2024 season, Nova Scotia

AGE (YEARS)	CURRENT PERIOD	CUMULATIVE 2023-2024
0-4	9	95
5-19	2	81
20-44	42	909
45-64	40	1356
65+	145	3671
Nova Scotia Total	238	6112

Figure 5: Number of COVID-19 hospitalizations and ICU admissions by week, 2023-2024 season, Nova Scotia⁸

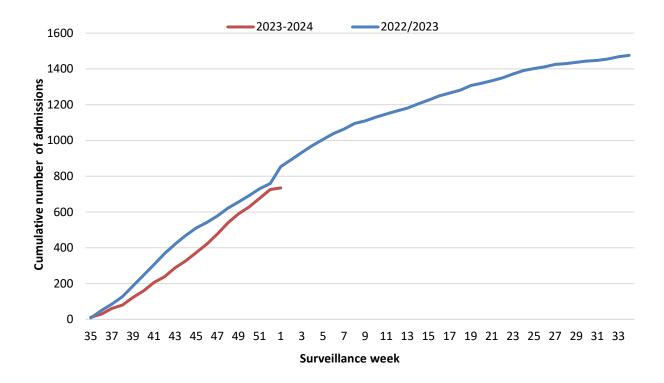


⁸ Due to COVID-19 outcome reporting cycles, a data delay prevents reporting on the most recent surveillance week. If a case is hospitalized and moves to ICU in the same reporting week, they will appear in both the hospitalization and ICU columns for that week.

Table 6: Hospitalizations, ICU admissions, and deaths for COVID-19 positive patients, cumulative counts, 2023-2024 season, Nova Scotia⁹

	CUMULATIVE 2023-2024			
AGE (years)	Hospitalizations	ICU	Deaths	
0-4	5	0	0	
5-19	4	0	0	
20-44	15	3	0	
45-64	63	12	4	
65+	478	29	100	
Nova Scotia Total	565	44	104	

Figure 6: Cumulative COVID-19 hospitalizations and ICU admissions, by week, 2023-24 season compared to prior seasons, Nova Scotia



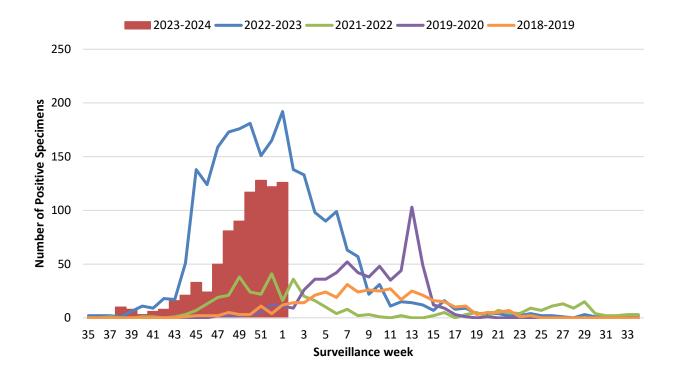
⁹ In this table, only the most severe outcome for a case is included; numbers of hospitalizations and ICU admissions could therefore decline over time, if a person counted in one of those columns moves to a more severe outcome. COVID-19 outcome data are continuously entered and cleaned. Data from prior weeks may be modified.

RSV

Table 7: Number of laboratory-confirmed RSV cases by age group, current reporting periodand cumulative 2023-2024 season, Nova Scotia

AGE (YEARS)	CURRENT PERIOD	CUMULATIVE 2023-2024
0-5 months	25	172
6-11 months	3	45
12-23 months	12	104
2-4 years	9	169
5-19 years	7	59
20-64 years	19	95
65+ years	51	200
Nova Scotia Total	126	844

Figure 7: Laboratory-confirmed RSV cases by week (N=844), 2023-2024 season, with comparison to previous seasons, Nova Scotia¹⁰



¹⁰ There were no reported RSV cases during the 2020-2021 season. There has been a change in testing methods with the implementation of multiplex respiratory virus PCR. This may increase the number of cases detected. Previous week's data adjusted due to delay in data submission.

RESPIRATORY OUTBREAKS

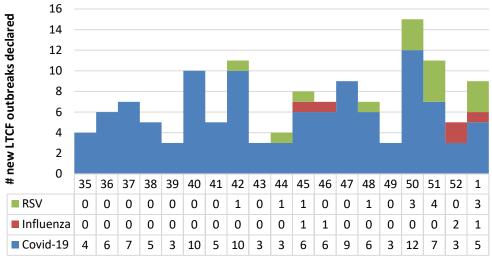
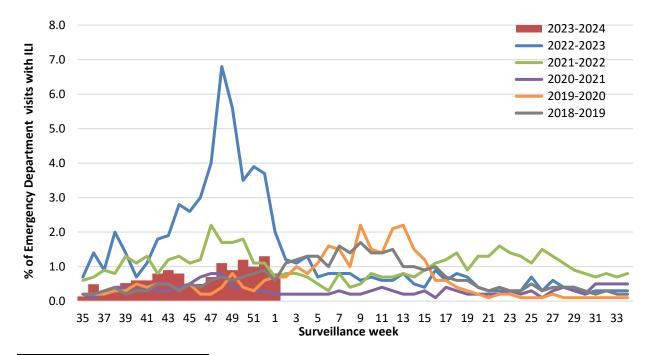


Figure 8. Number of new long term care facility respiratory outbreaks by week and respiratory virus (influenza, COVID-19 and RSV), 2023-2024 season, Nova Scotia¹¹

Surveillance week

SYNDROMIC SURVEILLANCE

Figure 9: Percentage of emergency department visits due to ILI by report week, 2023-2024 season, with comparison to previous seasons, Nova Scotia



¹¹ Outbreak definitions can be found in the Appendix.

OTHER RESPIRATORY ILLNESS

Table 8: Number of positive specimens for other respiratory viruses, current reporting periodand cumulative 2023-2024 season, Nova Scotia

PATHOGEN	CURRENT PERIOD	CUMULATIVE 2023-2024
Adenovirus	3	33
Bocavirus	0	0
Coronavirus*	0	0
Enterovirus/Rhinovirus	6	183
Metapneumovirus	1	3
Parainfluenza	1	28

*Excludes COVID-19

APPENDIX – DATA NOTES AND DEFINITIONS

DATA NOTES

- A surveillance week runs from Sunday to Saturday. Nova Scotia's 2023-2024 season is aligned with the Public Health Agency of Canada (PHAC) FluWatch surveillance weeks.
 - This year runs from August 27, 2023 (Week 35) to August 24, 2024 (Week 34).
- Notifications of hospitalizations, ICU admissions, and deaths may lag; deaths are particularly affected. Additionally, data are incomplete for the most recent week because COVID-19 and influenza outcome reporting from public health occurs on Wednesdays. The most recent surveillance week is not included in graphs showing outcomes by week because of this.
- The definition for a COVID-19 hospitalization was changed in May 2023.
- A case can have more than one outcome (e.g., be hospitalized, and later move to the ICU); multiple outcomes per case are counted in graphs showing outcomes by week, where applicable.
- RSV is not a notifiable disease in Nova Scotia.
- Testing eligibility guidelines and the use of multiplex PCR testing affect the number of cases identified and reported.
 - A multiplex PCR tests for multiple respiratory pathogens simultaneously. Routine multiplex PCR tests include influenza, RSV, and COVID-19.
 - In the 2022-2023 season, Nova Scotia saw increased accessibility to a multiplex PCR testing which likely increased detection in community of Influenza and RSV.
 - Testing is limited to specific populations and the numbers reported here underrepresent the true burden of disease in the community.

DEFINITIONS USED IN RESPIRATORY SURVEILLANCE, AND USEFUL LINKS, 2023-2024

See: Nova Scotia's Respiratory Response Plan

ACRONYM LIST

- **ICU** Intensive care unit
- ILI Influenza-like illness
- **RSV** Respiratory syncytial virus

OUTBREAK DEFINITIONS

Lab Confirmed COVID-19 Outbreak

Two or more laboratory-confirmed resident cases, AND at least one is a facility acquired case, with all cases epidemiologically linked within the LTCF in a 10-day period

Lab Confirmed Influenza Outbreak

Two or more resident cases of ILI (influenza-like illness), where at least one is a laboratory confirmed case of influenza, within the LTCF in a 7-day period

Lab Confirmed Respiratory Syncytial Virus (RSV) Outbreak Two or more symptomatic residents where at least one is a laboratory confirmed case of RSV, epidemiologically linked within the LTCF in a 7-day period

ILI CASE DEFINITION

Acute onset of respiratory illness with fever and cough and with one or more of the following – sore throat, arthralgia, myalgia or prostration which is likely due to influenza. In children under 5, gastrointestinal symptoms may also be present. In patients under 5 or 65 and older, fever may not be prominent.

OTHER CASE DEFINITIONS

See: <u>Surveillance Guidelines | novascotia.ca</u>

LINKS TO OTHER WEEKLY INFLUENZA REPORTS

Canada: Weekly influenza reports - Canada.ca

World: https://www.who.int/teams/global-influenza-programme/surveillance-and-

monitoring/influenza-updates/current-influenza-update

US: <u>www.cdc.gov/flu/weekly</u>