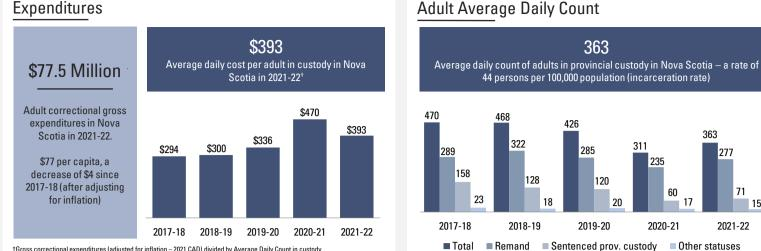
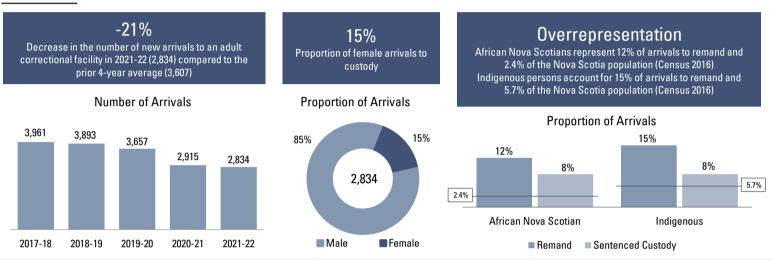
Corrections Key Indicators, 2021-2022

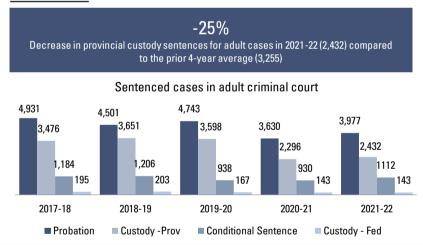


†Gross correctional expenditures (adjusted for inflation - 2021 CAD) divided by Average Daily Count in custody

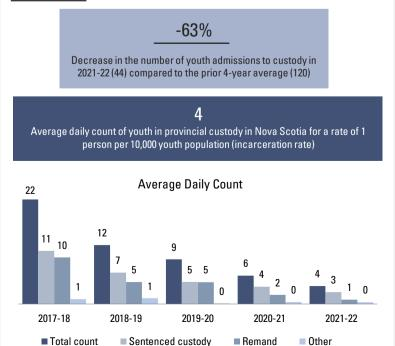
[†]Adult Arrivals



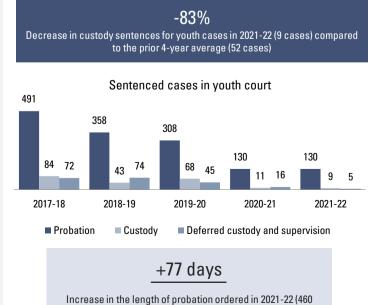
Adult Sentences



Youth Custody



Youth Sentences



days) compared to the prior 4-year average (383 days)

Policy and Information Management (PIM), Department of Justice [†] The counting methodology uses "arrivals" instead of "admissions" to maintain consistency with prior reports. A correction was applied on February 23, 2023

NOVA SCOTIA

Adult Average Daily Count

468

322

128

2018-19

18

363

311

235

60

2020-21

363

Other statuses

71

2021-22

15

426

285

120

2019-20

+22 days

Increase in the median number of days in provincial sentenced custody in 2021-22 (62 days) compared to the prior 4-year

median (40 days)

+85 days

Increase in the length of probation ordered in 2021-22 (450 days) compared the prior 4-year median (365 days)

20