

Week 46 (November 10 to November 16, 2013)

Summary of Nova Scotia surveillance findings, for the period ending November 16, 2013:

- There were no laboratory confirmed cases of influenza reported.
- Positive results were received for mycoplasma pneumonia, parainfluenza and rhinovirus.
- The ILI rate for Nova Scotia for this reporting period was 0.5.
- Eighty-three percent of emergency departments reported ILI rates for this reporting week.

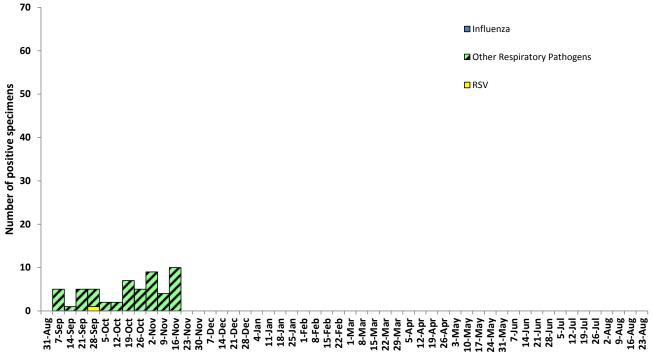
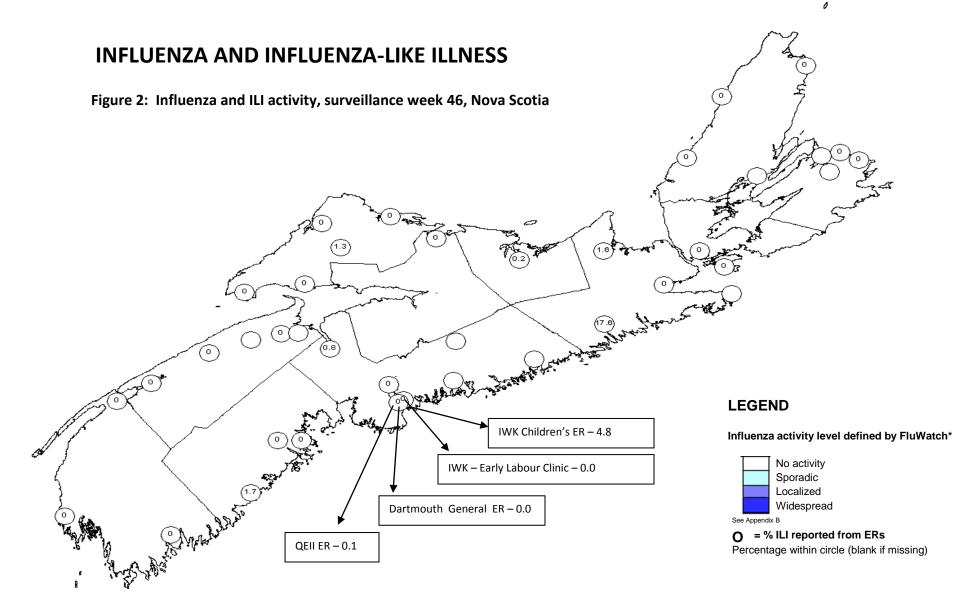


Figure 1: Summary of laboratory detected circulating respiratory pathogens, Nova Scotia, 2013–2014

Surveillance week ending



Week 46 (November 10 to November 16, 2013)

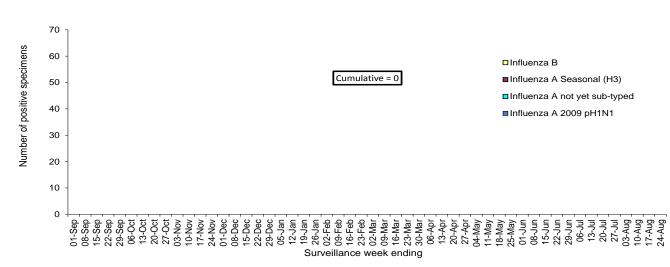
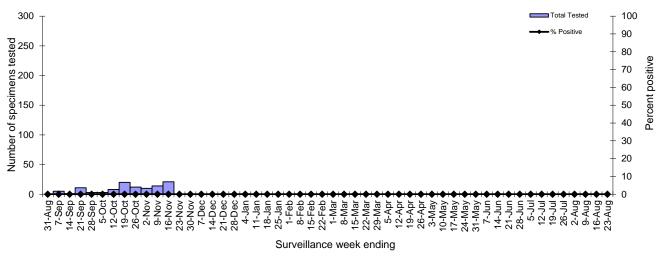


Figure 3: Number of reported lab-confirmed influenza cases by type and report week, Nova Scotia, 2013–2014

Figure 4: Number of specimens tested for influenza and percent positive, Nova Scotia Provincial Public Health Laboratory Network, 2013–2014*



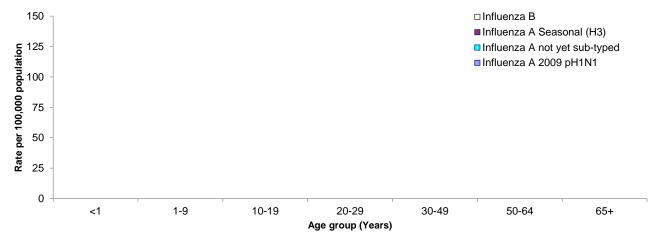
*Data presented in this figure refers to week specimen was tested.

Table 1: Influenza case counts by DHA, current surveillance week and cumulative, Nova Scotia, 2013–2014

	DHA 1	DHA 2	DHA 3	DHA 4	DHA 5	DHA 6	DHA 7	DHA 8	DHA 9	Nova Scotia
Influenza A 2009 pH1N1										
Current Week	0	0	0	0	0	0	0	0	0	0
Cumulative 2012 - 2013	0	0	0	0	0	0	0	0	0	0
Influenza A (not yet sub-typed)										
Current Week	0	0	0	0	0	0	0	0	0	0
Cumulative 2012 - 2013	0	0	0	0	0	0	0	0	0	0
Influenza A Seasonal (H3)										
Current Week	0	0	0	0	0	0	0	0	0	0
Cumulative 2012 - 2013	0	0	0	0	0	0	0	0	0	0
Influenza B										
Current Week	0	0	0	0	0	0	0	0	0	0
Cumulative 2012 - 2013	0	0	0	0	0	0	0	0	0	0

Week 46 (November 10 to November 16, 2013)

Figure 5: Influenza rate per 100,000 population by type and age group, cumulative, Nova Scotia, 2013–2014



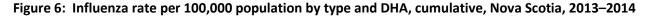




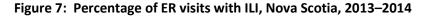
Table 2: ILI reporting from emergency departments and FluWatch sentinel physicians, Nova Scotia, 2013-2014

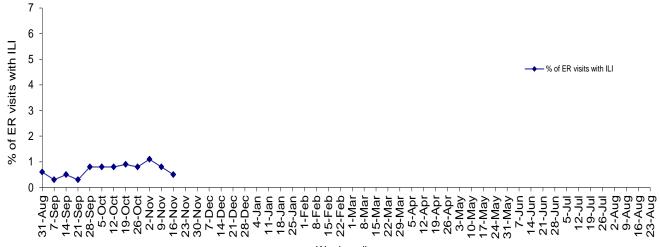
	ER	SURVEILLA	NCE		NTINEL SURVEILLANCE*	
	%ILI	Reporting ERs			%ILI	Reporting Sentinels
DHA 1	0.4	3	of 3		2.2	2 of 6
DHA 2	0.0	3	of 3		-	0 of 0
DHA 3	0.0	3	of 5		-	0 of 1
DHA 4	1.4	2	of 2		-	0 of 0
DHA 5	0.3	5	of 5		0.0	1 of 2
DHA 6	0.2	1	of 1		-	0 of 2
DHA 7	1.3	6	of 6		-	0 of 1
DHA 8	0.0	5	of 8		-	0 of 4
DHA 9	0.1	5	of 7		6.4	3 of 14
IWK	3.6	1	of 1			
Nova Scotia (excl. IWK) [.]	0.3	3	3 of 40	82.5%		
Nova Scotia (incl. IWK)	0.5	3	4 of 41	82.9%		6 of 30 20.0%

*Fluw atch sentinels

†Excludes the children's ER from IWK

Week 46 (November 10 to November 16, 2013)



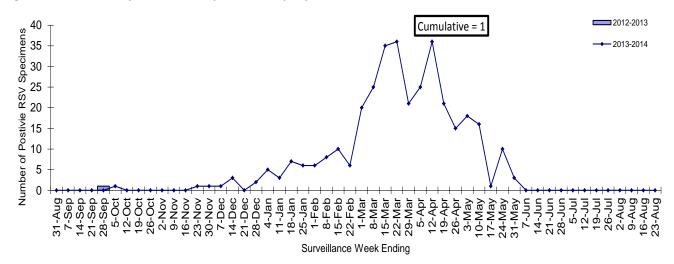


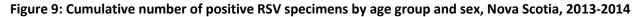
Week ending

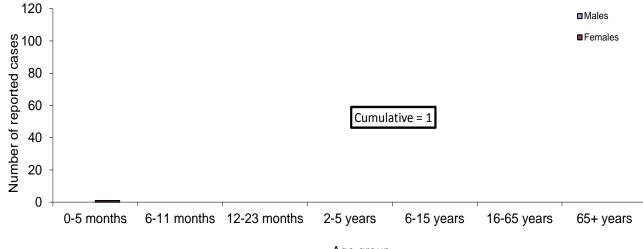
Week 46 (November 10 to November 16, 2013)

RESPIRATORY SYNCYTIAL VIRUS (RSV)

Figure 8: Number of positive RSV specimens by report week, Nova Scotia, 2013–2014







Age group

Week 46 (November 10 to November 16, 2013)

OTHER RESPIRATORY PATHOGENS

Table 3: Total number of specimens tested and number (%) positive for other respiratory pathogens, by report week and cumulative season, Nova Scotia, 2013–2014

		Surveillance V	Neek		Cumulative		
					Season-to-Date	Totals	
Number and percent positive for:	n tested	n positive	% positive	n tested	n positive	% positive	
Adenovirus	20	0	0.0	98	1	1.0	
Bocavirus	20	0	0.0	98	0	0.0	
Chlamydophila pneumoniae	12	0	0.0	105	1	1.0	
Coronavirus	20	0	0.0	98	0	0.0	
Enterovirus	20	0	0.0	98	0	0.0	
Metapneumovirus	20	0	0.0	98	0	0.0	
Mycoplasma pneumoniae	12	3	25.0	105	15	14.3	
Parainfluenza	20	2	10.0	98	7	7.1	
Pertussis	4	0	0.0	34	2	5.9	
Respiratory syncytial virus A	20	0	0.0	98	0	0.0	
Respiratory syncytial virus B	20	0	0.0	98	0	0.0	
Respiratory syncytial virus not typed	10	0	0.0	59	1	1.7	
Rhinovirus	20	5	25.0	98	28	28.6	

Week 46 (November 10 to November 16, 2013)

APPENDIX: Definitions used in Influenza Surveillance, 2013-2014

1) ILI in the general population:

Acute onset of respiratory illness with fever and cough and with one or more of the following - sore throat, arthralgia, myalgia, or prostration which is likely due to influenza. In children under 5, gastrointestinal symptoms may also be present. In patients under 5 or 65 and older, fever may not be prominent.

2) Outbreaks of influenza / ILI by setting:

Schools and Daycares:

Greater than 10% absenteeism (or absenteeism that is higher (e.g. >5-10%) than expected level as determined by school or public health authority) which is likely due to ILI.

Hospitals and residential institutions:

Two or more cases of ILI within a seven-day period, including at least one laboratory confirmed case. Institutional outbreaks should be reported within 24 hours of identification. Residential institutions include but not limited to long-term care facilities (LTCF) and prisons.

Other Settings:

Two or more cases of ILI within a seven-day period, including at least one laboratory confirmed case; i.e. closed communities.

3) National FluWatch Definitions for Influenza Activity Levels:

Influenza activity levels are defined as:							
1 =	No activity:	i.e. no laboratory-confirmed influenza detections in the reporting week, however, sporadically occurring ILI* may be reported					
2 =	Sporadic:	sporadically occurring ILI* and lab confirmed influenza detection(s) with no outbreaks detected within the influenza surveillance region [†]					
3 =	Localized:	 (1) evidence of increased ILI* and (2) lab confirmed influenza detection(s) together with (3) outbreaks in schools, hospitals, residential institutions and/or other types of facilities occurring in less than 50% of the influenza surveillance region⁺ 					
4 =	Widespread:	 (1) evidence of increased ILI* and (2) lab confirmed influenza detection(s) together with (3) outbreaks in schools, hospitals, residential institutions and/or other types of facilities occurring in greater than or equal to 50% of the influenza surveillance region⁺ 					

* ILI data may be reported through sentinel physicians, emergency room visits or health line telephone calls.
* Sub-regions within the province or territory as defined by the provincial/territorial epidemiologist.

Week 46 (November 10 to November 16, 2013)

- 4) District Health Authorities (DHAs), Nova Scotia:
 - DHA 1 South Shore Health
 - DHA 2 South West Health
 - DHA 3 Annapolis Valley Health
 - DHA 4 Colchester East Hants Health Authority
 - DHA 5 Cumberland Health Authority
 - DHA 6 Pictou County Health Authority
 - DHA 7 Guysborough Antigonish Strait Health Authority
 - DHA 8 Cape Breton District Health Authority
 - DHA 9 Capital Health