

Week 51 (December 14 to December 20, 2014)

### Summary of Nova Scotia surveillance findings, for the period ending December 20, 2014:

- There were 9 positive influenza cases received this week, all were seasonal influenza A (H3). There have been 26 lab confirmed\* cases of influenza this season (22 influenza A H3, 1 influenza A (unsubtyped) and 3 influenza B).
- There have been no ICU admissions of laboratory confirmed influenza for the 2014-2015 influenza season.
- There have been no influenza deaths\*\* for the 2014-2015 influenza season.
- Positive results were received for adenovirus, mycoplasma pneumonia, parainfluenza, RSV, and rhinovirus
- The ILI rate for Nova Scotia for this reporting period was 1.3.
- Eighty percent of emergency departments reported ILI data.

\*Lab confirmed cases of influenza are only the 'tip of the iceberg', representing a fraction of individuals infected. Laboratory testing is reserved for patients admitted to hospital with respiratory infection. Because we do not routinely test community specimens, the number of laboratory confirmed cases is an underestimation of the true number of infections.

\*\*Deaths include individuals with a positive influenza test result. For some individuals with pre-existing conditions, influenza may not have been the major contributing cause of death or hospitalization.

To be a positive of the property of the proper

Figure 1: Summary of laboratory detected circulating respiratory pathogens, Nova Scotia, 2014–2015

This figure is based on laboratory information. All other figures and tables in this report are based on ANDS data.

Surveillance week ending

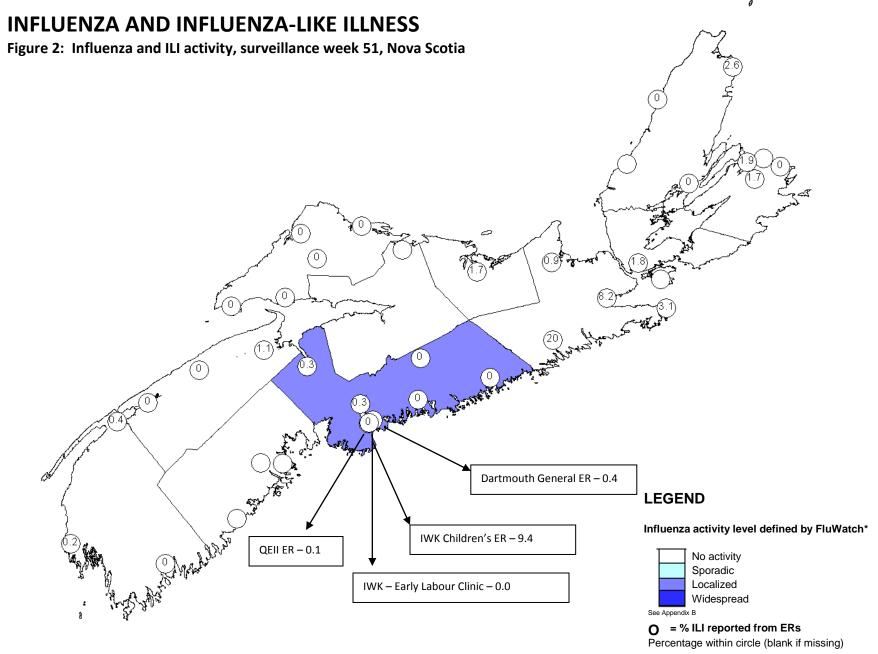


Figure 3: Number of reported lab-confirmed influenza cases by type and report week, Nova Scotia, 2014–2015

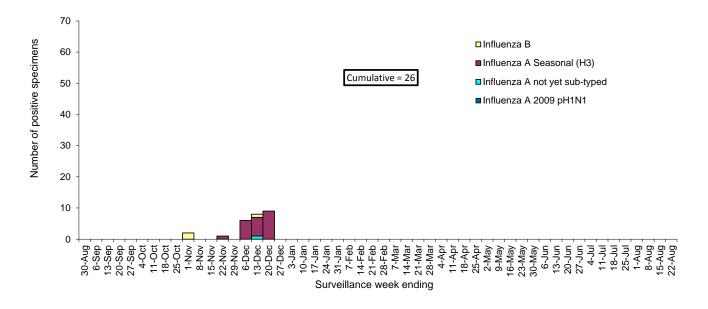
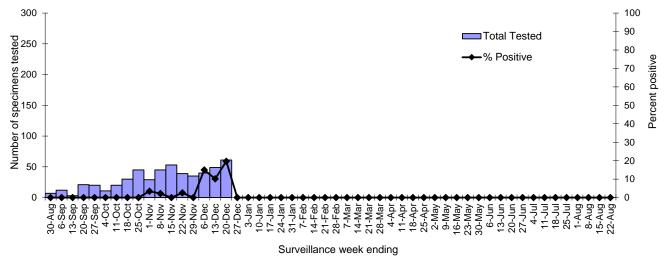


Figure 4: Number of specimens tested for influenza and percent positive, Nova Scotia Provincial Public Health Laboratory Network, 2014–2015\*



<sup>\*</sup>Data presented in this figure refers to week specimen was tested.

Table 1: Influenza case counts by DHA, current surveillance week and cumulative, Nova Scotia, 2014–2015

	DHA 1	DHA 2	DHA 3	DHA 4	DHA 5	DHA 6	DHA 7	DHA 8	DHA 9	Nova Scotia
Influenza A 2009 pH1N1										
Current Week	0	0	0	0	0	0	0	0	0	0
Cumulative 2014 - 2015	0	0	0	0	0	0	0	0	0	0
Influenza A (not yet sub-typed)										
Current Week	0	0	0	0	0	0	0	0	0	0
Cumulative 2014 - 2015	0	0	0	0	0	0	0	0	1	1
Influenza A Seasonal (H3)										
Current Week	0	0	0	0	0	0	0	0	9	9
Cumulative 2014 - 2015	0	0	0	0	0	6	1	0	15	22
Influenza B										
Current Week	0	0	0	0	0	0	0	0	0	0
Cumulative 2014 - 2015	0	0	0	0	0	0	0	0	3	3

Figure 5: Influenza rate per 100,000 population by type and age group, cumulative, Nova Scotia, 2014–2015

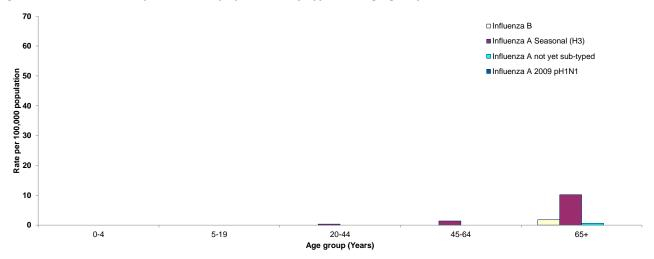
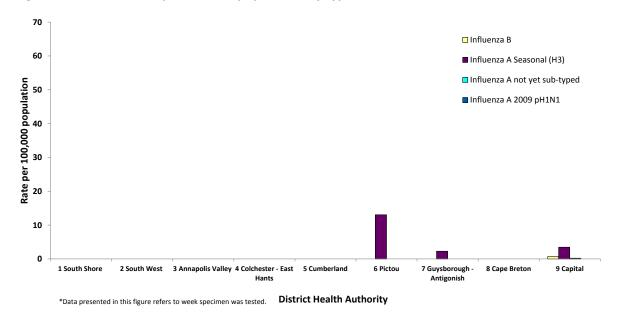


Figure 6: Influenza rate per 100,000 population by type and DHA, cumulative, Nova Scotia, 2014–2015



Week 51 (December 14 to December 20, 2014)

Table 2: ILI reporting from emergency departments and FluWatch sentinel physicians, Nova Scotia, 2014-2015

	ER	SURVEILLANC	E	SENTINEL SURVEILLANCE*			
	%ILI	Reporting El	Rs	%ILI	Reporting Sentinels		
DHA 1	-	0 o	f 3	-	0 of 3		
DHA 2	0.2	3 o	f 3	-	0 of 0		
DHA 3	0.6	3 o	f 3	-	0 of 3		
DHA 4	-	0 o	f 2	0.0	1 of 1		
DHA 5	0.0	5 o	f 5	-	0 of 1		
DHA 6	1.7	1 o	f 1	-	0 of 2		
DHA 7	2.6	5 o	f 6	-	0 of 4		
DHA 8	1.2	6 o	f 8	0.0	1 of 5		
DHA 9	0.2	7 o	f 7	-	0 of 15		
IWK	7.8	1 o	f 1				
Nova Scotia (excl. IWK)†	0.6	30 o	f 38 7	8.9%			
Nova Scotia (incl. IWK)	1.3	31 o	f 39 7	9.5% 0.0%	2 of 34		

<sup>\*</sup>Fluwatch sentinels

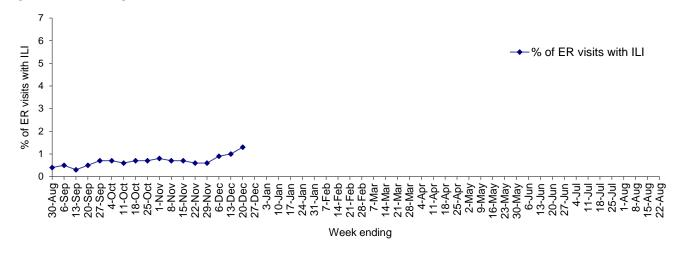
†Excludes the children's ER from IWK

Table 3: Hospitalizations, ICU Admissions and Deaths for influenza positive patients, Nova Scotia, 2014-2015

	Hospitalized*	ICU	Death
Influenza A 2009 pH1N1			
Current Week	0	0	0
Cumulative 2014 - 2015	0	0	0
Influenza A (not yet sub-typed)			
Current Week	0	0	0
Cumulative 2014 - 2015	1	0	0
Influenza A Seasonal (H3)			
Current Week	9	0	0
Cumulative 2014 - 2015	16	0	0
Influenza B			
Current Week	0	0	0
Cumulative 2014 - 2015	3	0	0
	_		
Current Week Total	9	0	0
Season Total	20	0	0

<sup>\*</sup> Note: Hospitalized cases exclude ICU admissions

Figure 7: Percentage of ER visits with ILI, Nova Scotia, 2014–2015



Week 51 (December 14 to December 20, 2014)

### **RESPIRATORY SYNCYTIAL VIRUS (RSV)**

Figure 8: Number of positive RSV specimens by report week, Nova Scotia, 2014–2015

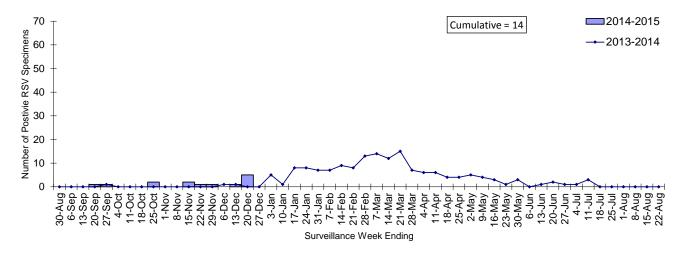
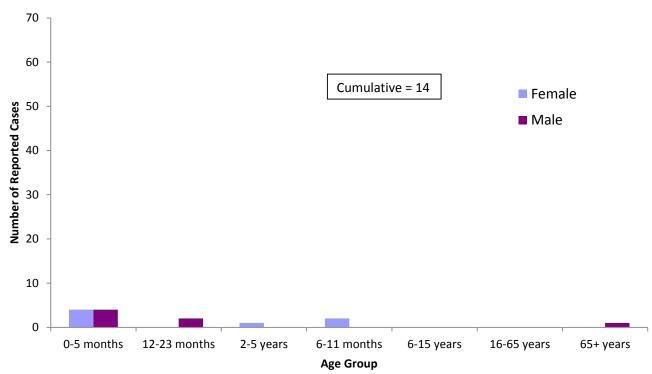


Figure 9: Cumulative number of positive RSV specimens by age group and sex, Nova Scotia, 2014-2015



Week 51 (December 14 to December 20, 2014)

### **OTHER RESPIRATORY PATHOGENS**

Table 4: Total number of specimens tested and number (%) positive for other respiratory pathogens, by report week and cumulative season, Nova Scotia, 2014–2015

		Surveillance W	/eek	Cumulative Season-to-Date Totals			
Number and percent positive for:	n tested	n positive	% positive	n tested	n positive	% positive	
Adenovirus	24	1	4.2	393	9	2.3	
Bocavirus	24	0	0.0	393	0	0.0	
Chlamydophila pneumoniae	24	0	0.0	276	0	0.0	
Coronavirus	24	0	0.0	393	4	1.0	
Enterovirus	24	0	0.0	393	2	0.5	
Metapneumovirus	24	0	0.0	393	0	0.0	
Mycoplasma pneumoniae	24	2	8.3	275	36	13.1	
Parainfluenza	24	2	8.3	393	26	6.6	
Pertussis	3	0	0.0	106	4	3.8	
Respiratory syncytial virus A	24	0	0.0	425	0	0.0	
Respiratory syncytial virus B	24	0	0.0	425	1	0.2	
Respiratory syncytial virus not typed	39	5	0.0	184	13	7.1	
Rhinovirus	24	2	8.3	393	80	20.4	

Week 51 (December 14 to December 20, 2014)

### APPENDIX: Definitions used in Influenza Surveillance, 2014-2015

1) ILI in the general population:

Acute onset of respiratory illness with fever and cough and with one or more of the following - sore throat, arthralgia, myalgia, or prostration which is likely due to influenza. In children under 5, gastrointestinal symptoms may also be present. In patients under 5 or 65 and older, fever may not be prominent.

2) Outbreaks of influenza / ILI by setting:

#### Schools and Daycares:

Greater than 10% absenteeism (or absenteeism that is higher (e.g. >5-10%) than expected level as determined by school or public health authority) which is likely due to ILI.

### **Hospitals and residential institutions:**

Two or more cases of ILI within a seven-day period, including at least one laboratory confirmed case. Institutional outbreaks should be reported within 24 hours of identification. Residential institutions include but not limited to long-term care facilities (LTCF) and prisons.

### Other Settings:

Two or more cases of ILI within a seven-day period, including at least one laboratory confirmed case; i.e. closed communities.

3) National FluWatch Definitions for Influenza Activity Levels:

### Influenza activity levels are defined as:

1 = No activity: i.e. no laboratory-confirmed influenza detections in the reporting week, however,

sporadically occurring ILI\* may be reported

2 = Sporadic: sporadically occurring ILI\* and lab confirmed influenza detection(s) with no outbreaks

detected within the influenza surveillance region†

**3** = Localized: (1) evidence of increased ILI\* and

(2) lab confirmed influenza detection(s) together with

(3) outbreaks in schools, hospitals, residential institutions and/or other types of facilities

occurring in less than 50% of the influenza surveillance region†

4 = Widespread: (1) evidence of increased ILI\* and

(2) lab confirmed influenza detection(s) together with

(3) outbreaks in schools, hospitals, residential institutions and/or other types of facilities

occurring in greater than or equal to 50% of the influenza surveillance region†

<sup>\*</sup> ILI data may be reported through sentinel physicians, emergency room visits or health line telephone calls.

<sup>†</sup> Sub-regions within the province or territory as defined by the provincial/territorial epidemiologist.

- 4) District Health Authorities (DHAs), Nova Scotia:
  - DHA 1 South Shore Health
  - DHA 2 South West Health
  - DHA 3 Annapolis Valley Health
  - DHA 4 Colchester East Hants Health Authority
  - DHA 5 Cumberland Health Authority
  - DHA 6 Pictou County Health Authority
  - DHA 7 Guysborough Antigonish Strait Health Authority
  - DHA 8 Cape Breton District Health Authority
  - DHA 9 Capital Health