NovaScotia.ca/Coronavirus

# Nova Scotia Monthly COVID-19 Epidemiologic Summary: May 9, 2023

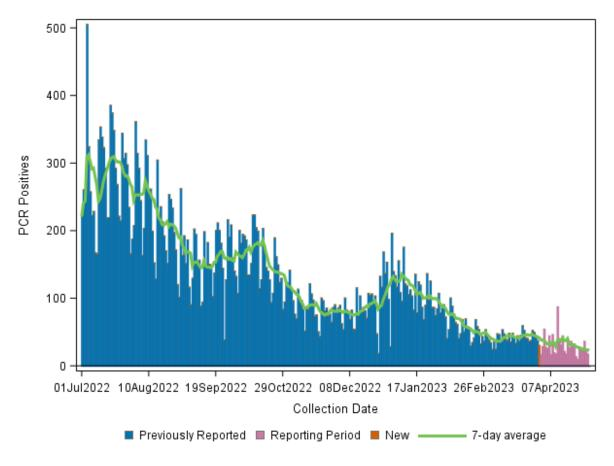
Public Health Branch Nova Scotia Department of Health and Wellness

#### **Highlights:**

- A total of 895 PCR positive results, 89 hospitalizations and 12 deaths from COVID-19 were observed during the month of April 2023.
- The number of PCR positive results and deaths decreased whereas hospitalizations increased in April 2023 compared to March 2023.
- Of the 12 deaths that occurred in April, 83% (10) were in people aged 70 years and older and 42% (5) were in people residing in a long-term care facility.
- Age and under-vaccination continue to be associated with severe outcomes:
  - Nova Scotians aged 70+ are 29 times more likely to have been hospitalized compared to 18-49
    years of age and are 22 times more likely to die compared to 50-69 years of age.
  - Nova Scotians who were unvaccinated or had not completed their primary series were hospitalized
    and died at approximately two times the rate (1.9 and 2.3, respectively) as those who received a
    booster within 168 days.

### COVID-19 Cases

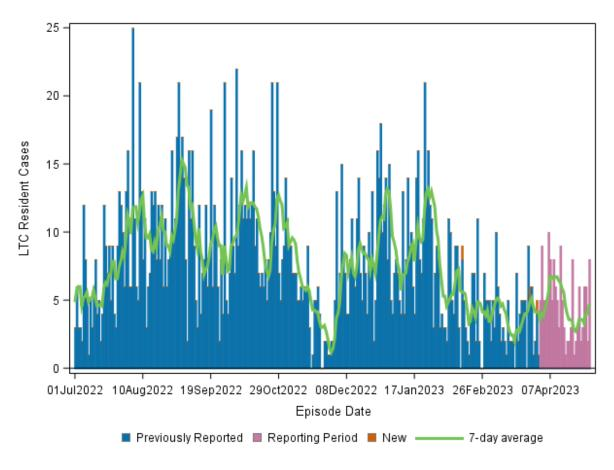
Figure 1: Number and seven-day moving average of PCR positive results by collection date, 1 July 2022 to 30 April 2023 (N=37,680)



Data source: PPHLN Notes:

- Laboratory tests are also referred to as PCR (polymerase chain reaction) tests
- Access to PCR tests are restricted to eligible populations as outlined in the following link: https://www.nshealth.ca/coronavirustesting.
- Only the first instance of a PCR positive test within a 90-day period is counted for each individual. Multiple positive tests within the 90-day period are considered the same infection. A PCR positive test 90-days or more from the date of the initial positive test are be counted as a new infection
- Previously Reported refers to PCR positives that were included in previous COVID-19 monthly reports.
- Reporting Period refers to new PCR positives that occurred within the current monthly reporting period.
- New refers to PCR positives that occurred prior to the current monthly reporting period but were not included in prior reports due to lags in notification.

Figure 2: Number and seven-day moving average of COVID-19 cases among long-term care residents by episode date, 1 July 2022 to 30 April 2023 (N= 2257)

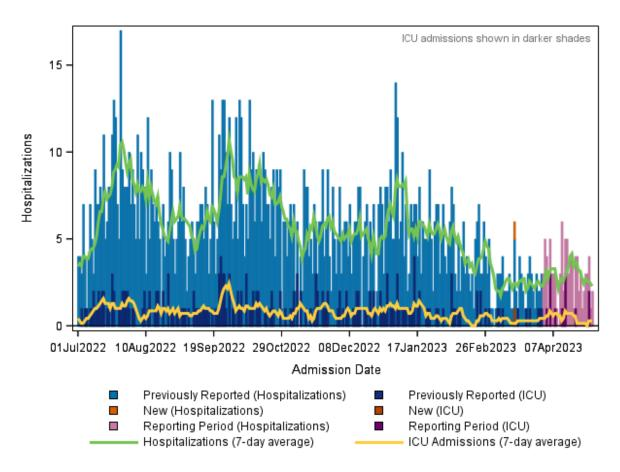


Data source: Panorama Notes:

- LTC cases reflect positive PCR tests for COVID-19 among long-term care facility residents.
- **Previously Reported** refers to PCR positives that were included in previous COVID-19 monthly reports.
- Reporting Period refers to new PCR positives that occurred within the current monthly reporting period.
- **New** refers to PCR positives that occurred prior to the current monthly reporting period but were not included in prior reports due to lags in notification.

### **COVID-19 Serious Outcomes**

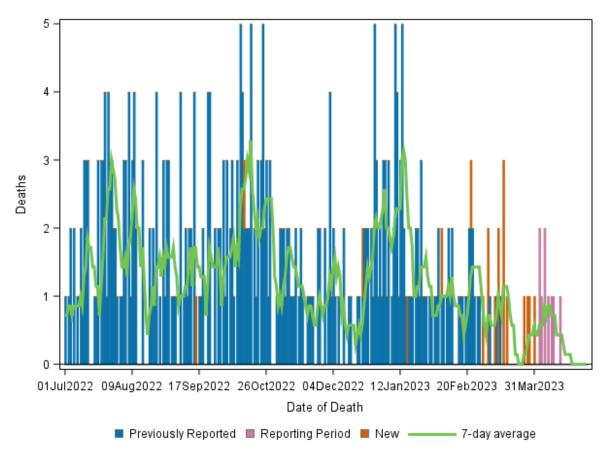
Figure 3: Daily COVID-19 hospital and ICU admissions, 1 July 2022 to 30 April 2023 (N=1673)



Data source: PPHLN, Meditech and STAR Notes:

- **Previously Reported** refers to hospitalizations that were included in previous COVID-19 monthly reports.
- Reporting Period refers to new hospitalizations that occurred within the current monthly reporting period.
- **New** refers to hospitalizations that occurred prior to the current monthly reporting period but were not included in prior reports due to lags in notification.





Data source: Panorama Notes:

- **Previously Reported** refers to deaths that were included in previous COVID-19 monthly reports.
- Reporting Period refers to new deaths that occurred within the current monthly reporting period.
- **New** refers to deaths that occurred prior to the current monthly reporting period but were not included in prior reports due to lags in notification.

### Table 1: PCR positive results, hospitalizations and deaths

	Number in reporting month	Number in previous month	Change from last month	Totals since 1 July 2022	Age range (years)	Median age (years)	Median LoS (days)
<b>PCR Positives</b>	895	1299	-404	37680	0 - 110	57	n/a
Hospitalizations	89	70	19	1673	0 - 102	75	7.0
Deaths	12	28	-16	374	14 - 107	84	n/a

Data Sources: PCR positive results – Provincial Public Health Lab Network; Hospitalizations – PPHLN, Meditech, STAR; Deaths – Panorama

\*Notes:

<sup>-</sup> Laboratory tests used to confirm the diagnosis of COVID-19 are PCR (polymerase chain reaction) tests.

Table 2: Hospitalization\* and death rates by age group, 1 July 2022 to 30 April 2023

	Number	Crude rate per 100K	Relative Risk		
Hospitalizations					
<18 years	27	16.2	0.7		
18-49 years**	93	24.4	1.0		
50-69 years	431	148.4	6.1		
70+ years	1122	718.6	29.4		
Deaths					
<50 years	2	0.4	0.0		
50-69 years**	29	10.0	1.0		
70+ years	343	219.7	22.0		

Data sources: Hospitalizations - PPHLN, Meditech and STAR; Deaths - Panorama; Denominator - Statistics Canada Notes:

- \* Hospitalizations for individuals missing age are excluded from analyses (counts, crude rates, relative risk)
- \*\* Denotes reference category. All risks are presented in comparison to the reference category. Comparisons are made by dividing the age-specific rates in the age category of interest to the age-specific rates in the reference category.

## NovaScotia.ca/Coronavirus

Table 3: Age-adjusted hospitalization\* and death rates by vaccine status, 1 July 2022 to 30 April 2023

Vaccination Status	Number	Crude Rate per 100k Person- Years	Age-Adjusted Rate per 100k Person-Years		
Hospitalizations					
Primary Series Incomplete	223	143.9	391.0		
Primary Series Complete (not boosted)	243	104.0	269.2		
Boosted (last dose >168 days prior)	610	230.7	211.0		
Boosted (<168 days prior)	597	356.1	206.7		
Deaths					
Primary Series Incomplete	42	27.1	91.7		
Primary Series Complete (not boosted)	34	14.5	50.6		
Boosted (last dose >168 days prior)	128	48.4	46.9		
Boosted (<168 days prior)	170	98.0	40.1		

Data sources: Hospitalizations - PPHLN, Meditech and STAR; Deaths - Panorama; Denominator - Statistics Canada Notes:

- \* Hospitalizations for individuals missing age are excluded from analyses (counts, crude rates, age-adjusted rates.)
- **Primary series incomplete** refers to those who have one or fewer doses of any COVID-19 vaccine (save for Johnson & Johnson, wherein the initial dose counts as a complete series)
- **Primary series complete** refers to those who have received two doses of any COVID-19 vaccine (or a single dose of Johnson & Johnson) but no subsequent dose
- **Boosted** refers to those who have completed their primary series and received at least one additional dose of any COVID-19 vaccine.
- The 168 day window is based on the current provincial immunization recommendations: https://novascotia.ca/news/release/?id=20220826001

## NovaScotia.ca/Coronavirus

## Table 4: Summary of confirmed and probable COVID-19 cases and outcomes, July 1, 2022 to 30 April 2023

	Province-Wide
Number of cases	37680
Hospitalized (%)	4.4%
ICU (%)	0.6%
Deceased (%)	1.0%

Data sources: PCR positives PPHLN; Hospitalizations Meditech and STAR; Deaths Panorama

#### Notes:

- PCR testing criteria have changed at various points in the pandemic. Comparisons with historical data should be made with caution.
- Access to PCR tests is restricted to eligible populations as outlined in the following link: https://www.nshealth.ca/coronavirustesting.

## NovaScotia.ca/Coronavirus

#### **Data Sources and Notes:**

#### Panorama

- Data are valid to the day of the report at 04:00.
- Data presented in this report contain the information available at the time of data extraction. It may be incomplete pending follow-up. As more information becomes available, it will be included in subsequent reports.

#### Provincial Public Health Laboratory Network

- Data are valid to the day of the report at 05:30.
- Data presented in this report contain the information available at the time of data extraction. It may be incomplete pending follow-up. As more information becomes available, it will be included in subsequent reports.

#### Meditech and STAR (Nova Scotia Health)

- Data are valid to the day of the report at 04:00.
- Data are based on positive lab results and reflect patients with a valid health card number at the time of testing or admission.
- Data presented in this report contain the information available at the time of data extraction. It may be incomplete pending follow-up. As more information becomes available, it will be included in subsequent reports.

#### **COVID-19 Case Definitions**

https://www.canada.ca/en/public-health/services/diseases/2019-novel-coronavirus-infection/health-professionals/national-case-definition.html

### **COVID-19 Hospitalization Definitions**

Hospitalization: A person admitted to hospital with a positive PCR for SARS-CoV-2 within 21 days of admission, or up to 3 days post-admission and with no epidemiologic link to the hospital (i.e., excluding nosocomial infection), and excluding specialized service unrelated to COVID-19 (e.g., surgery, obstetrics, etc).

ICU: A person admitted for at least 24 hours to the ICU and with a positive PCR for SARS-CoV-2 within 21 days prior to ICU admission or anytime after hospital admission.